# Finite Automata Theory and Formal Languages TMV027/DIT321- LP4 2018

Lecture 5

Ana Bove

March 26th 2018

# Recap: Inductive sets, (terminating) recursive functions, structural induction

- To define an inductive set S we
  - state its basic elements
  - and construct new elements in terms of already existing ones;
- ullet To define a recursive function f over an inductively defined set S we
  - define f on the basic elements
  - and define f on the recursive elements in terms of the result of f for the structurally smaller ones;
- ullet To prove a property P over an inductively defined set S we
  - prove that P holds for the basic elements
  - and assuming that P holds of certain elements in the set, prove that P holds for all ways of constructing new elements from existing ones;
- Using structural induction we prove properties over all (finite) elements in an inductive set;
- Mathematical/simple and course-of-values/strong induction, or mutual induction are special cases of structural induction.

March 26th 2018, Lecture 5 TMV027/DIT321 1/2

# Overview of Today's Lecture

DFA: deterministic finite automata.

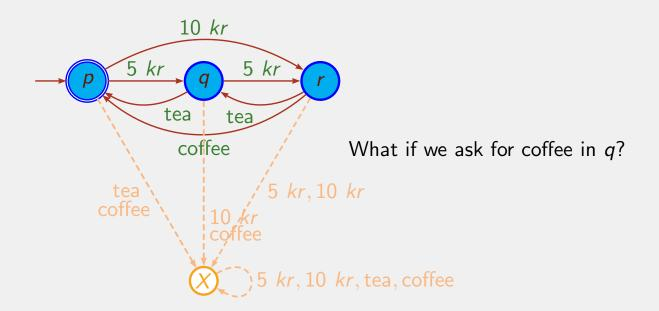
#### Contributes to the following learning outcome:

- Explain and manipulate the different concepts in automata theory and formal languages;
- Understand the power and the limitations of regular languages and context-free languages;
- Design automata, regular expressions and context-free grammars accepting or generating a certain language;
- Describe the language accepted by an automata or generated by a regular expression or a context-free grammar;
- Determine if a certain word belongs to a language;
- Differentiate and manipulate formal descriptions of languages, automata and grammars.

March 26th 2018, Lecture 5 TMV027/DIT321 2/2

#### **Deterministic Finite Automata**

We have already seen examples of DFA:



Formally all non-drawn "actions" go to a dead state X in a DFA! We will usually not draw them.

March 26th 2018. Lecture 5 TMV027/DIT321 3/29

#### Deterministic Finite Automata: Formal Definition

**Definition:** A *deterministic finite automaton* (DFA) is a 5-tuple  $(Q, \Sigma, \delta, q_0, F)$  consisting of:

- A finite set Q of states;
- $\bigcirc$  A finite set  $\Sigma$  of symbols (alphabet);
- **③** A total *transition function*  $\delta : Q \times \Sigma \rightarrow Q$ ;
- $\bigcirc$  A start state  $q_0 \in Q$ ;
- **a** A set  $F \subseteq Q$  of *final* or *accepting* states.

March 26th 2018, Lecture 5

TMV027/DIT32

4/29

#### Example: DFA

Let the DFA  $(Q, \Sigma, \delta, q_0, F)$  be given by:

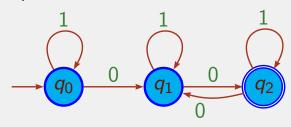
$$egin{aligned} Q &= \{q_0, q_1, q_2\} \ \Sigma &= \{0, 1\} \ F &= \{q_2\} \ \delta : Q imes \Sigma & o Q \ \delta(q_0, 0) &= q_1 \quad \delta(q_1, 0) &= q_2 \quad \delta(q_2, 0) &= q_1 \ \delta(q_0, 1) &= q_0 \quad \delta(q_1, 1) &= q_1 \quad \delta(q_2, 1) &= q_2 \end{aligned}$$

What does it do?

 March 26th 2018, Lecture 5
 TMV027/DIT321
 5/29

#### How to Represent a DFA?

Transition Diagram: Helps to understand how it works.



The start state is indicated with  $\rightarrow$ .

The final states are indicated with a double circle.

#### **Transition Table:**

The start state is indicated with  $\rightarrow$ .

The final states are indicated with a \*.

March 26th 2018, Lecture 5

TMV027/DIT32:

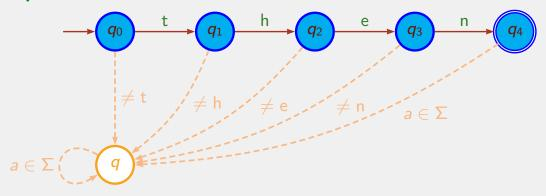
6/29

#### When Does a DFA Accept a Word?

When reading the word the automaton moves according to  $\delta$ .

**Definition:** One starts reading the word from the start state of the automaton. If when the whole word is read the automaton is on a final state, then the automaton *accepts* the word.

#### **Example:**



Only the word "then" is accepted.

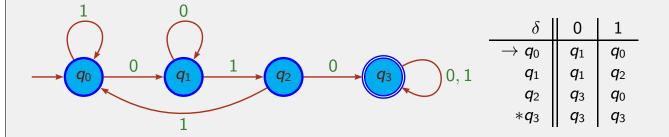
We have a (non-accepting) dead state q.

March 26th 2018, Lecture 5 TMV027/DIT321 7/29

# Example: DFA

Given  $\Sigma = \{0, 1\}$ , we want an automaton accepting the words that contain 010 as a subword, that is, the language  $\mathcal{L} = \{x010y \mid x, y \in \Sigma^*\}$ .

**Solution:**  $(\{q_0, q_1, q_2, q_3\}, \{0, 1\}, \delta, q_0, \{q_3\})$  given by



March 26th 2018, Lecture 5 TMV027/DIT321 8/29

#### Extending the Transition Function to Strings

How can we compute what happens when we read a certain word?

**Definition:** We extend  $\delta$  to strings as  $\hat{\delta}: Q \times \Sigma^* \to Q$ .

We define  $\hat{\delta}(q, x)$  by recursion on x.

$$\hat{\delta}(q, \epsilon) = q$$
 $\hat{\delta}(q, ax) = \hat{\delta}(\delta(q, a), x)$ 

**Note:**  $\hat{\delta}(q, a) = \delta(q, a)$  since the string  $a = a\epsilon$ .

$$\hat{\delta}(q, a) = \hat{\delta}(q, a\epsilon) = \hat{\delta}(\delta(q, a), \epsilon) = \delta(q, a)$$

**Example:** In the example of slide 8, what are  $\hat{\delta}(q_0, 10101)$  and  $\hat{\delta}(q_0, 00110)$ ?

March 26th 2018, Lecture 5 TMV027/DIT321 9/29

#### Reading the Concatenation of Two Words

**Proposition:** For any words x and y, and for any state q we have that  $\hat{\delta}(q, xy) = \hat{\delta}(\hat{\delta}(q, x), y)$ .

**Proof:** We prove  $P(x) = \forall q. \forall y. \hat{\delta}(q, xy) = \hat{\delta}(\hat{\delta}(q, x), y)$  by (structural) induction on x.

Base case:  $\forall q. \forall y. \hat{\delta}(q, \epsilon y) = \hat{\delta}(q, y) = \hat{\delta}(\hat{\delta}(q, \epsilon), y)$ .

Inductive step: Our IH is that  $\forall q. \forall y. \hat{\delta}(q, xy) = \hat{\delta}(\hat{\delta}(q, x), y)$  for a given word x.

We should prove that  $\forall q. \forall y. \hat{\delta}(q, (ax)y) = \hat{\delta}(\hat{\delta}(q, ax), y)$ , for  $a \in \Sigma$ .

For a given q and y we have that

$$\begin{split} \hat{\delta}(q,(ax)y) &= \hat{\delta}(q,a(xy)) & \text{by def of concat} \\ &= \hat{\delta}(\delta(q,a),xy) & \text{by def of } \hat{\delta} \\ &= \hat{\delta}(\hat{\delta}(\delta(q,a),x),y) & \text{by IH with state } \delta(q,a) \\ &= \hat{\delta}(\hat{\delta}(q,ax),y) & \text{by def of } \hat{\delta} \end{split}$$

March 26th 2018, Lecture 5

TMV027/DIT321

10/29

# Another Definition of $\hat{\delta}$

Recall that we have 2 descriptions of words:  $a(b(c(d\epsilon))) = (((\epsilon a)b)c)d$ .

We can define  $\hat{\delta}'$  as:  $\hat{\delta}'(q,\epsilon) = q$   $\hat{\delta}'(q,xa) = \delta(\hat{\delta}'(q,x),a)$ 

**Proposition:**  $\forall x. \forall q. \hat{\delta}(q, x) = \hat{\delta}'(q, x).$ 

**Proof:** We prove  $P(x) = \forall q$ .  $\hat{\delta}(q, x) = \hat{\delta}'(q, x)$  by (structural) induction on x.

Observe that xa is a special case of xy where y = a.

Base case is trivial.

Inductive step: The IH is  $\forall q. \hat{\delta}(q,x) = \hat{\delta}'(q,x)$  for a given x. Then for  $a \in \Sigma$ 

$$\hat{\delta}(q,xa) = \hat{\delta}(\hat{\delta}(q,x),a)$$
 by previous prop  $= \delta(\hat{\delta}(q,x),a)$  by def of  $\hat{\delta}$   $= \delta(\hat{\delta}'(q,x),a)$  by IH  $= \hat{\delta}'(q,xa)$  by def of  $\hat{\delta}'$ 

March 26th 2018, Lecture 5 TMV027/DIT321 11/29

# Language Accepted by a DFA

**Definition:** The *language* accepted by the DFA  $(Q, \Sigma, \delta, q_0, F)$  is the set  $\mathcal{L} = \{x \mid x \in \Sigma^*, \hat{\delta}(q_0, x) \in F\}.$ 

**Example:** In the example on slide 8, 10101 is accepted but 00110 is not.

**Note:** We could write a program that simulates a DFA and let the program tell us whether a certain string is accepted or not!

March 26th 2018, Lecture 5

TMV027/DIT321

12/20

#### Functional Representation of a DFA Accepting x010y

```
data Q = Q0 | Q1 | Q2 | Q3
data S = 0 | I

final :: Q -> Bool
final Q3 = True
final _ = False

delta :: Q -> S -> Q
delta Q0 0 = Q1
delta Q0 I = Q0
delta Q1 I = Q0
delta Q1 I = Q2
delta Q2 I = Q0
delta Q2 I = Q0
delta Q3 _ = Q3
```

March 26th 2018, Lecture 5 TMV027/DIT321 13/29

#### Functional Representation of a DFA Accepting x010y

```
delta_hat q [] = q
delta_hat q (a:xs) = delta_hat (delta q a) xs

accepts :: [S] -> Bool
accepts xs = final (delta_hat QO xs)

Alternatively, (just for those knowing Haskell :-)

run :: Q -> [S] -> Q
run = foldl delta

accepts' :: [S] -> Bool
accepts' = final . run QO
```

#### Accepting by End of String

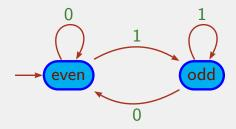
delta\_hat :: Q -> [S] -> Q

We could use an automaton to identify properties of a certain string.

What is important then is the state the automaton is in when we finish reading the input.

The set of final states is actually of no interest here and can be omitted.

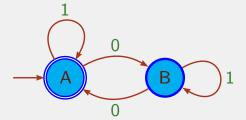
**Example:** The following automaton determines whether a binary number is even or odd.



March 26th 2018, Lecture 5 TMV027/DIT321 15/29

#### Product of Automata

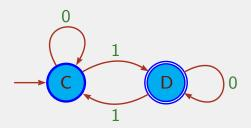
Given this automaton over  $\{0,1\}$  accepting strings with an even number of 0's:



State A: even number of 0's State

B: odd number of 0's

and this automaton accepting strings with an odd number of 1's:



State C: even number of 1's State

D: odd number of 1's

How can we use them to accept the strings with an even nr. of 0's and an odd nr. of 1's?

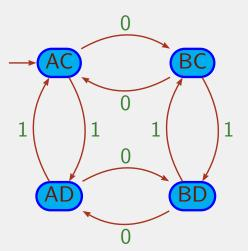
We can run them in parallel!

March 26th 2018, Lecture 5

TMV027/DIT32

16/29

#### **Example: Product of Automata**



State AC: even nr. of 0's and 1's

State BC: odd nr. of 0's and even nr. of 1's

State AD: even nr. of 0's and

odd nr. of 1's

State BD: odd nr. of 0's and 1's

Which is(are) the final state(s)? AD!

March 26th 2018, Lecture 5 TMV027/DIT321 17/29

#### **Product Construction**

**Definition:** Given two DFA  $D_1 = (Q_1, \Sigma, \delta_1, q_1, F_1)$  and  $D_2 = (Q_2, \Sigma, \delta_2, q_2, F_2)$  with the same alphabet  $\Sigma$ , we can define the product  $D = D_1 \otimes D_2 = (Q, \Sigma, \delta, q_0, F)$  as follows:

- $Q = Q_1 \times Q_2$ ;
- $\delta((r_1, r_2), a) = (\delta_1(r_1, a), \delta_2(r_2, a));$
- $q_0 = (q_1, q_2);$
- $\bullet \ F = F_1 \times F_2.$

#### **Proposition:**

$$\forall x \in \Sigma^* . \, \forall \, r_1 \in Q_1 . \, \forall \, r_2 \in Q_2 . \, \hat{\delta}((r_1, r_2), x) = (\hat{\delta}_1(r_1, x), \hat{\delta}_2(r_2, x)).$$

**Proof:** By (structural) induction on x.

March 26th 2018, Lecture 5

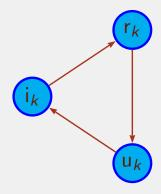
TMV027/DIT321

18/29

#### **Example: Product of Automata**

Consider a system where users have three states: *idle*, *requesting* and *using*.

Each user k is represented by a simple automaton:

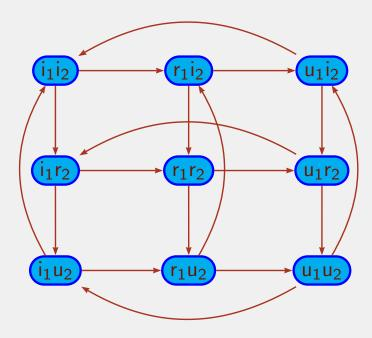


If we have only 2 users, how does the whole system look like?

March 26th 2018, Lecture 5 TMV027/DIT321 19/29

# Example: Product of Automata (cont.)

The complete system is represented by the product of these 2 automata and it has 3 \* 3 = 9 states.



How will it look like with *n* users?

March 26th 2018, Lecture 5

TMV027/DIT32

20/29

#### Language Accepted by a Product Automaton

**Proposition:** Given two DFA  $D_1$  and  $D_2$ , then  $\mathcal{L}(D_1 \otimes D_2) = \mathcal{L}(D_1) \cap \mathcal{L}(D_2)$ .

**Proof:**  $\hat{\delta}(q_0, x) = \hat{\delta}((q_1, q_2), x) = (\hat{\delta}_1(q_1, x), \hat{\delta}_2(q_2, x)) \in F$  iff  $\hat{\delta}_1(q_1, x) \in F_1$  and  $\hat{\delta}_2(q_2, x) \in F_2$ . That is,  $x \in \mathcal{L}(D_1)$  and  $x \in \mathcal{L}(D_2)$  iff  $x \in \mathcal{L}(D_1) \cap \mathcal{L}(D_2)$ .

**Note:** It can be quite difficult to directly build an automaton accepting the intersection of two languages.

**Exercise:** Build a DFA for the language that contains the subword *abb* twice and an even number of *a*'s.

March 26th 2018, Lecture 5 TMV027/DIT321 21/29

#### Variation of the Product

**Definition:** We define  $D_1 \oplus D_2$  similarly to  $D_1 \otimes D_2$  but with a different notion of accepting state:

a state 
$$(r_1, r_2)$$
 is accepting iff  $r_1 \in F_1$  or  $r_2 \in F_2$ 

**Proposition:** Given two DFA  $D_1$  and  $D_2$ , then  $\mathcal{L}(D_1 \oplus D_2) = \mathcal{L}(D_1) \cup \mathcal{L}(D_2)$ .

**Example:** In the automaton in slide 17, which is(are) the final state(s) if we want the strings with an even number of 0's *or* an odd number of 1's?

AC, AD and BD!

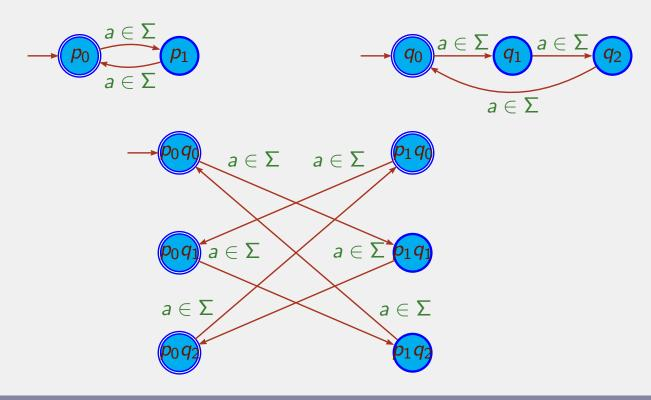
March 26th 2018, Lecture 5

TMV027/DIT321

22/29

#### Example: Variation of the Product

Let us define an automaton accepting strings with lengths multiple of 2 or of 3.



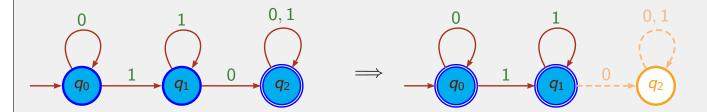
March 26th 2018, Lecture 5 TMV027/DIT321 23/29

#### Complement

**Definition:** Given the automaton  $D = (Q, \Sigma, \delta, q_0, F)$  we define the complement  $\overline{D}$  of D as the automaton  $\overline{D} = (Q, \Sigma, \delta, q_0, Q - F)$ .

**Proposition:** Given a DFA D we have that  $\mathcal{L}(\overline{D}) = \Sigma^* - \mathcal{L}(D) = \overline{\mathcal{L}(D)}$ .

**Example:** We transform an automaton accepting strings containing 10 into an automaton accepting strings *NOT* containing 10.



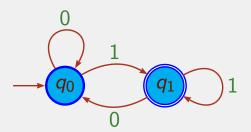
March 26th 2018, Lecture 5

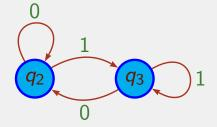
TMV027/DIT32

24/29

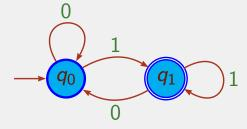
#### Accessible Part of a DFA

Consider the DFA  $D=(\{q_0,\ldots,q_3\},\{0,1\},\delta,q_0,\{q_1\})$  given by





Intuitively, this is equivalent to the DFA



which is the *accessible* part of the *D*.

 $q_2$  and  $q_3$  are not accessible from the start state and can be removed.

March 26th 2018. Lecture 5 TMV027/DIT321 25/29

#### **Accessible States**

**Definition:** The set  $Acc = \{\hat{\delta}(q_0, x) \mid x \in \Sigma^*\}$  is the set of *accessible* states (from the state  $q_0$ ).

**Proposition:** If  $D = (Q, \Sigma, \delta, q_0, F)$  is a DFA, then  $D' = (Q \cap Acc, \Sigma, \delta|_{Q \cap Acc}, q_0, F \cap Acc)$  is a DFA such that  $\mathcal{L}(D) = \mathcal{L}(D')$ .

**Proof:** Notice that D' is well defined and that  $\mathcal{L}(D') \subseteq \mathcal{L}(D)$ .

If  $x \in \mathcal{L}(D)$  then  $\hat{\delta}(q_0, x) \in F$ . By definition  $\hat{\delta}(q_0, x) \in Acc$ . Hence  $\hat{\delta}(q_0, x) \in F \cap Acc$  and then  $x \in \mathcal{L}(D')$ .

March 26th 2018, Lecture 5

TMV027/DIT321

26/20

#### Regular Languages

**Recall:** Given an alphabet  $\Sigma$ , a *language*  $\mathcal{L}$  is a subset of  $\Sigma^*$ , that is,  $\mathcal{L} \subseteq \Sigma^*$ .

**Definition:** A language  $\mathcal{L} \subseteq \Sigma^*$  is *regular* iff there exists a DFA D on the alphabet  $\Sigma$  such that  $\mathcal{L} = \mathcal{L}(D)$ .

Recall: Recall that a DFA can only remember a finite amount of things!

**Proposition:** If  $\mathcal{L}_1$  and  $\mathcal{L}_2$  are regular languages then so are  $\mathcal{L}_1 \cap \mathcal{L}_2$ ,  $\mathcal{L}_1 \cup \mathcal{L}_2$  and  $\Sigma^* - \mathcal{L}_1$ .

Proof: ...

March 26th 2018, Lecture 5 TMV027/DIT321 27/29

#### Overview of Next Lecture

Sections 2.3-2.3.5, brief on 2.4:

- NFA: Non-deterministic finite automata;
- Equivalence between DFA and NFA.

March 26th 2018, Lecture 5 TMV027/DIT321 28/2

#### Overview of next Week

Mon 9	Tue 10	Wed 11	Thu 12	Fri 12
	<b>Ex 10-12 EA</b> DFA, NFA.		10-12 EL41 Individual help	
Lec 13-15 HB3 NFA, FA↔NFA.			Lec 13-15 HB3 NFA, $\epsilon$ -NFA.	
<b>Ex 15-17 EA</b> DFA, NFA.		15-17 EL41 Consultation		

Assignment 2: DFA, NFA.

Deadline: Sunday 15th April 23:59.

March 26th 2018, Lecture 5 TMV027/DIT321 29/29