

Hash tables naively

- A hash table implements a set or map The plan: take an array of some size kDefine a *hash function* that maps values to indices in the range {0,...,k-1}
 - Example: if the values are integers, hash function might be h(n) = n mod k

To find, insert or remove a value x, put it in index h(x) of the array

• Avoid searching through the whole array!

Hash tables naively, example

Implementing a set of integers, suppose we take a hash table of size 5 and a hash function $h(n) = n \mod 5$

This hash table contains {5, 8, 17}

Inserting 14 gives: 0 1 2 3 4 5 17 8 14 Similarly, if we wanted to find 8, we would look it up in index 3

A problem

This idea doesn't work. What if we want to insert 12 into the set?

012345178

We should store 12 at index 2, but there's already something there!

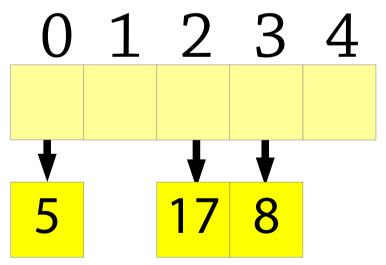
This is called a *collision*

Real hash tables are naive hash tables plus tricks for dealing with and avoiding collisions!

Handling collisions: chaining

Instead of an array of elements, have an array of *linked lists* (chains)

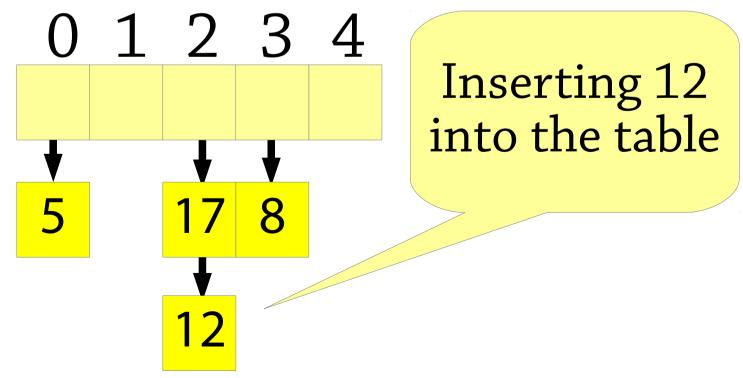
To add an element, calculate its hash and insert it into the list at that index



Handling collisions: chaining

Instead of an array of elements, have an array of *linked lists* (chains)

To add an element, calculate its hash and insert it into the list at that index



Performance of chained hash tables

Chained hash tables are fast if the chains are small

• If the size is bounded, operations are O(1) time But if the chains get big, everything gets slow

Can degrade to O(n) in the worst case
 There are two cases when this can
 happen! We have to avoid both of them.

Performance of chained hash tables

Case one: the hash table is too full

• If we try to store 1,000,000 values in an array of size 5, some chains will be 200,000 long

Solution: expand the hash table

- If the hash table gets too full (a high *load factor*), allocate a new array about twice as big (*rehashing*)
- load factor = number of elements / size of array

Problem: h(x) is specific to a particular size of array

- Allow the hash function to return an arbitrary integer (the hash code of x) and then take it modulo the array size:
 h(x) = x.hashCode() mod array.size
- Hash function of an integer will just be the integer itself

Performance of chained hash tables

Case two: the hash function is lousy

- Worst case: h(x) is a constant function, e.g. h(x) = 0
- Then all elements will end up in the same chain! The hash function must distribute values evenly
 - Each hash bucket has an equal chance of being chosen
 - There are no observable patterns, e.g., easy ways to construct two values which always have the same hash

In other words, it should look like the hash function returns a *random* bucket

Chained hash tables – the theory

We need:

- to resize the hash table when it gets too full
- a hash function which appears to be random (no patterns, equal distribution)

If we do that, the average chain size will be constant and we get *expected* O(1) performance for insert/lookup/delete!

- Complexity analysis uses probability theory When should we resize the hash table?
- If the load factor is 3 (number of elements = array size × 3), each operation needs on average ~2.5 comparisons
- Pick some constant load factor, resize when it reaches that

A slightly awkward problem

In reality, the hash function does not return a random hash code!

- Common hash functions can have patterns
- This breaks the nice theory we have. Here is one problem:
- If we double the size of the array when resizing, the array size will always be even
- If we then insert only even numbers into the hash table, only the even buckets will be used

To fix this, we make the array size always be a *prime number* (while roughly doubling it each time) – this masks patterns in the hash function

Chained hash tables – summary

- Start with a naive hash table
- Add chaining
- Double the size of the array when the load factor is too high...
- ...but make sure the array size is always prime Now you have a chained hash table!
- O(1) expected complexity for all operations But how should we design hash functions?

Designing hash functions

A good hash function should distribute values evenly

- h(x) has a roughly equal chance of being any particular number
- That way, all chains will be roughly the same length!
- Also, similar values should not have similar hash codes

Defining good hash functions is a black art!

• Weird heuristics that are semi-backed-up by theory

We'll settle for: unlikely to insert many elements with the same hash

Defining a good hash function

What is bad about the following hash function on strings?

Add together the character code of each character in the string

(character code of a = 97, b = 98, c = 99 etc.)

Maps e.g. *bass* and *bart* to the same hash code! (s + s = r + t)

Any anagrams will have the same hash code Similar strings will be mapped to nearby hash codes – does not distribute strings evenly

A hash function on strings

An idea: map strings to integers as follows: $128^{n} + s_{0} \cdot 128^{n-1} + s_{1} \cdot 128^{n-2} + \dots + s_{n-1}$ where s_i is the code of the character at index *i* If all characters are ASCII (character code 0 - 127), each string is mapped to a different integer!

An analogy

Suppose we want to define a hash function for lists of digits from 0-9:

• [0,9,3,4,2,1] etc.

Idea: write out the digits as a single number with a leading 1:

• hash([0,9,3,4,2,1]) = 1093421

(Without the leading 1 we would get the same hash for e.g. [0,1] and [1])

The hash function on strings is doing exactly this, only working in base 128 instead of base 10

The problem

For performance, we will calculate the hash using machine integers so the calculation $128^{n} + s_{0} \cdot 128^{n-1} + s_{1} \cdot 128^{n-2} + ... + s_{n-1}$, will happen modulo 2^{32} (*integer overflow*) So the hash will only use the last few characters!

Solution: replace 128 with another number, e.g. 33

 $33^{n} + s_{0} \cdot 33^{n-1} + s_{1} \cdot 33^{n-2} + \ldots + s_{n-1}$

This is (almost) what Java uses for strings

Hashing composite values

class C { A a; B b; }

Use the same approach as for strings! $33^2 + 33 \times h(a) + h(b)$

This comes out quite nicely in code too:

Hash functions

This is called *Bernstein hashing*, it's only one way of defining hash functions

- Bernstein discovered that using 33 as the constant gives good distribution
- Why? Nobody knows!

Many hash functions are inspired by random number generation algorithms

• The output of a good hash function should look random so there are many similarities

Often pretty ad hoc!

• Lots of experimentation involved

Linear probing

Another way of dealing with collisions is *linear probing*

Uses an array of values, like in the naive hash table

If you want to store a value at index *i* but it's full, store it in index *i*+1 instead!

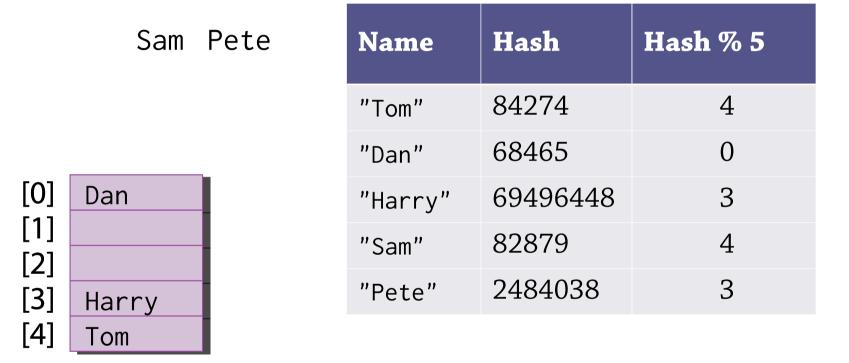
If that's full, try *i*+2, and so on

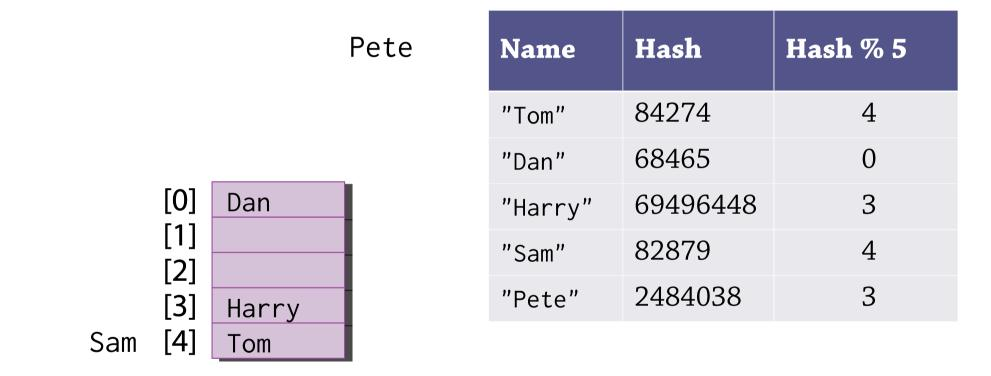
...if you get to the end of the array, wrap around to 0

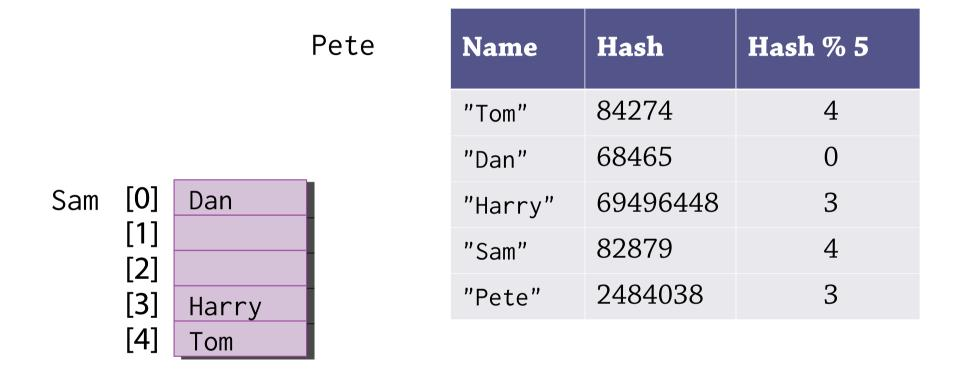
Tom Dan Harry Sam Pete

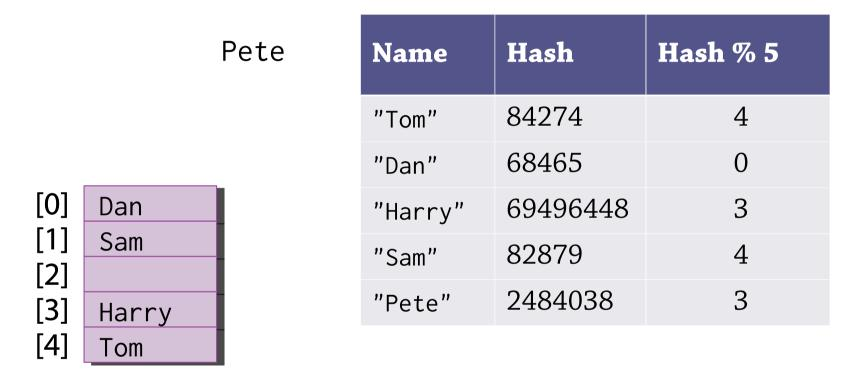
[0]	
[1]	
[2]	
[3]	
[4]	

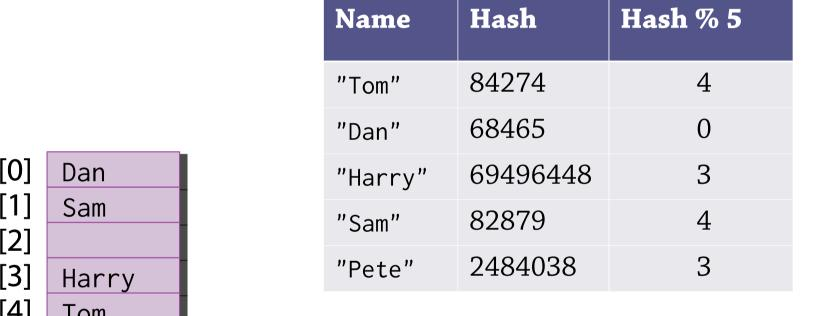
Name	Hash	Hash % 5
"Tom"	84274	4
"Dan"	68465	0
"Harry"	69496448	3
"Sam"	82879	4
"Pete"	2484038	3

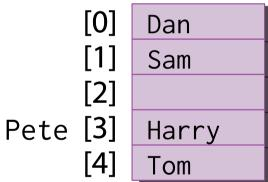






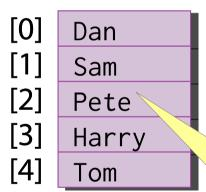






Name	Hash	Hash % 5
"Tom"	84274	4
"Dan"	68465	0
"Harry"	69496448	3
"Sam"	82879	4
"Pete"	2484038	3

To find "Pete" (hash 3), you must start at index 3 and work your way all the way around to index 2



Searching with linear probing

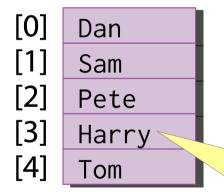
To find an element under linear probing:

- Calculate the hash of the element, *i*
- Look at *array*[*i*]
- If it's the right element, return it!
- If there's no element there, fail
- If there's a *different* element there, search again at index (*i*+1) % *array.size*

We call a group of adjacent non-empty indices a *cluster*

Deleting with linear probing

Can't just remove an element...

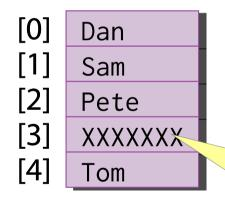


Name	Hash	Hash % 5
"Tom"	84274	4
"Dan"	68465	0
"Harry"	69496448	3
"Sam"	82879	4
"Pete"	2484038	3

If we remove Harry, Pete will be in the wrong cluster and we won't be able to find him

Deleting with linear probing

```
Instead, mark it
as deleted
(lazy deletion)
```



Name	Hash	Hash % 5
"Tom"	84274	4
"Dan"	68465	0
"Harry"	69496448	3
"Sam"	82879	4
"Pete"	2484038	3

The search algorithm should skip over XXXXXX

Deleting with linear probing

It's useful to think of the invariant here:

- Linear *chaining*: each element is found at the index given by its hash code
- Linear *probing*: each element is found at the index given by its hash code, *or a later index in the same cluster*

Naive deletion will split a cluster in two, which may break the invariant

Hence the need for an empty value that does not mark the end of a cluster

Linear probing performance

To insert or find an element under linear probing, you might have to look through a whole cluster of elements

Performance depends on the size of these clusters:

- Small clusters expected O(1) performance
- Almost-full array O(n) performance
- If the array is full, you can't insert anything!

Thus you need:

- to expand the array and rehash when it starts getting full
- a hash function that distributes elements evenly

Same situation as with linear chaining!

Linear probing vs linear chaining

In linear chaining, if you insert many values with the same hash, values with that hash become slower to access but other hashes are unaffected

In linear probing, you get a cluster and values with *nearby* hashes become slower to access too!

As the array gets close to 100% full, you get very long clusters in the hash table and performance becomes dreadful

Linear probing needs a much bigger array than linear chaining for the same performance

But: as you don't need to also create list nodes, you can create a bigger array in the same amount of memory

Probing vs chaining

load factor (#elements / array size)	#comparisons (linear probing)	#comparisons (linear chaining)
0 %	1.00	1.00
25 %	1.17	1.13
50 %	1.50	1.25
75 %	2.50	1.38
85 %	3.83	1.43
90 %	5.50	1.45
95 %	10.50	1.48
100 %		1.50
200 %		2.00
300 %		2.50

Summary of hash table design

Several details to consider:

- *Rehashing*: resize the array when the load factor is too high
- A good hash function: need an even distribution
- Collisions: either chaining or probing
 - Other alternatives to linear probing, e.g. quadratic probing
 - Some sort of probing seems to be fastest

In return:

- *Expected* (average) O(1) performance if the hash function is random (there are no patterns)
- Better performance in practice than BSTs
- Disadvantage: hash tables are *unordered* so you can't get the elements in increasing order

Theoretical foundations of hash *functions* are a bit uncertain, but heuristics work well in practice

Bloom filters (not on exam)

Bloom filters

Suppose we want a data structure for a set of values, but we don't have enough memory to store all the values.

Sounds hopeless doesn't it?

With a *Bloom filter* we can get a set which supports:

- Insertion (not deletion)
- Membership testing with *false positives*: if it says yes, it might not be in the set, but if it says no it's definitely not in the set

By increasing the amount of memory used, we can get the false positive rate arbitrarily low

• 1% false positive rate using 10 bits per element

Why?

Example from "Programming Pearls":

- A spellchecker
- Dictionary is too big to fit in memory
- Use a Bloom filter, accept occasional misspellings
- A pre-filter for an on-disk map:
 - where we expect many searches for values that are not in the map
 - Check the Bloom filter first, if it says no, the value is definitely not in the map
 - Otherwise, check the on-disk map

Special-purpose but pretty cool

Naive Bloom filters

Instead of a hash table of size m, we make an array of m *bits* Initially, all bits are set to 0 To insert *x* into the Bloom filter:

- Calculate $h(x) \mod k$, as in a hash table
- Set that bit in the array to 1

To check if *x* is in the Bloom filter:

- Calculate $h(x) \mod m$
- Check if that bit in the array is 1

Just like a normal hash table – but instead of a chain we store a single bit!

Naive Bloom filters – false positives

Suppose that (e.g.) half of the bits in the array are set to 1

Then looking up a value which is not in the Bloom filter, there is a chance of 50% it returns true anyway

Not so good!

If we want a 1% false positive rate, we'd need only 1% of the bits in the array set to 1

• So we need about 100 bits of memory per item inserted

We can do better!

Bloom filters

- Have *several* hash functions $h_1...h_k$
- As before, we have an array of size m To insert *x* into the Bloom filter:
 - Calculate $h_1(x) \mod m$, $h_2(x) \mod m$, ..., $h_k(x) \mod m$
 - Set all those bits to 1!
- To search for *x* in the Bloom filter:
 - Calculate $h_1(x) \mod m$, $h_2(x) \mod m$, ..., $h_k(x) \mod m$
 - Return true if all those bits are 1!

Bloom filters – false positives

Suppose that half of the bits in the array are set to 1, and we have k hash functions

Now suppose we look up a value *x* which is not in the Bloom filter

What is the chance of a false positive?

- There is a 50% chance that $h_1(x) \mod m = 1$
- and a 50% chance that $h_2(x) \mod m = 1$
- ...
- and a 50% chance that h_k(x) mod m = 1
 The chance that they all return 1 is one in 2^k!

Bloom filters – performance in practice

If we increase k, more bits in the array become 1. But:

- If we want half of the bits to be set to 1, the required array size grows linearly in k
- But the probability of false positives decreases exponentially with k!
- To get 1% false positive rate, you need:
 - 10 bits per item inserted
 - 7 hash functions

So this is very space-efficient!