Higher-Order Functions

The Heart and Soul of Functional Programming

What is a "Higher Order" Function?

A function which takes another function as a parameter.

even :: Int -> Bool even n = n`mod` 2 == 0

Examples

map even [1, 2, 3, 4, 5] = [False, True, False, True, False]filter even [1, 2, 3, 4, 5] = [2, 4]

What is the Type of filter?

filter even [1, 2, 3, 4, 5] = [2, 4]

even :: Int -> Bool filter :: (Int -> Bool) -> [Int] -> [Int] A function type can be the type of an argument.

filter :: (a -> Bool) -> [a] -> [a]

Quiz: What is the Type of map?

Example

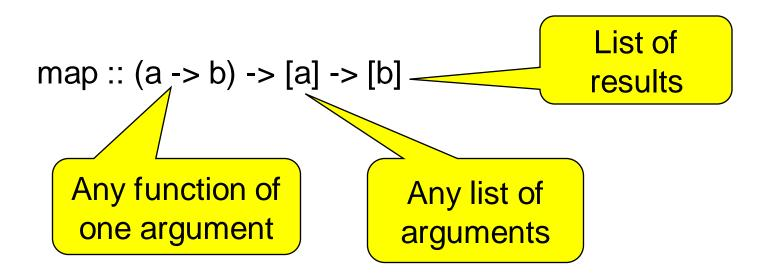
map even [1, 2, 3, 4, 5] = [False, True, False, True, False]

map also has a polymorphic type -- can you write it down?

Quiz: What is the Type of map?

Example

map even [1, 2, 3, 4, 5] = [False, True, False, True, False]



Quiz: What is the Definition of map?

Example

map even [1, 2, 3, 4, 5] = [False, True, False, True, False]

map :: (a -> b) -> [a] -> [b] map = ?

Quiz: What is the Definition of map?

Example

map even [1, 2, 3, 4, 5] = [False, True, False, True, False]

```
map :: (a \rightarrow b) \rightarrow [a] \rightarrow [b]
map f [] = []
map f (x:xs) = f x : map f xs
```

Is this "Just Another Feature"?

NO!!!

•Higher-order functions are the "heart and soul" of functional programming!

•A higher-order function can do *much more* than a "first order" one, because a part of its behaviour can be controlled by the caller.

•We can replace *many similar* functions by *one* higherorder function, parameterised on the differences.

Case Study: Summing a List

$$sum [] = 0$$

sum (x:xs) = x + sum xs

General Idea

Combine the elements of a list using an operator.

Specific to Summing

The operator is +, the base case returns 0.

Case Study: Summing a List

$$sum [] = 0$$

sum (x:xs) = x + sum xs

Replace 0 and + by parameters -- + by a *function*.

foldr op z [] = z foldr op z (x:xs) = x `op` foldr op z xs

Case Study: Summing a List

New Definition of sum

sum xs = foldr plus 0 xs

where plus x y = x+y

or just...

sum xs = foldr (+) 0 xs

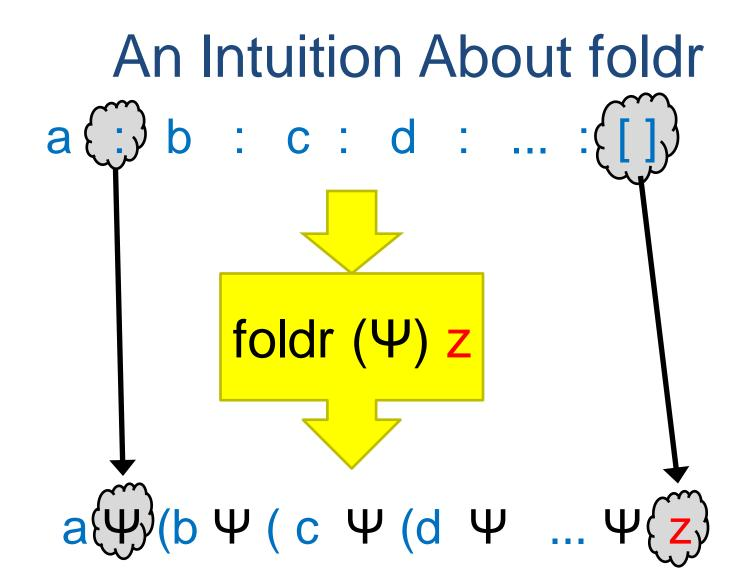
Just as `fun` lets a function be used as an operator, so (op) lets an operator be used as a function.

Applications

Combining the elements of a list is a *common* operation.

Now, instead of writing a recursive function, we can just use foldr!

product xs	= foldr (*) 1 xs	
and xs	= foldr (&&) True xs	
concat xs	= foldr (++) [] xs	
<pre>maximum (x:xs)</pre>	= foldr max x xs	



The operator ":" is replaced by Ψ and [] is replaced by z.

An Intuition About foldr

foldr op z [] = z
foldr op z (x:xs) = x `op` foldr op z xs

Example

foldr op z (a:(b:(c:[]))) = a op foldr op z (b:(c:[]))

= a `op` (b `op` foldr op z (c:[]))

= a`op` (b`op` (c`op` foldr op z []))

= a`op` (b`op` (c`op` z))

The operator ":" is replaced by `op`, [] is replaced by z.



foldr (:) [] xs



foldr (:) [] xs

Replaces ":" by ":", and [] by [] -- *no change*! The result is equal to xs.



foldr (:) ys xs



foldr (:) ys xs

foldr (:) ys (a:(b:(c:[]))) = a:(b:(c:ys))

The result is xs++ys!

xs++ys = foldr (:) ys xs



foldr snoc [] xs
where snoc y ys = ys++[y]



foldr snoc [] xs where snoc y ys = ys++[y] foldr snoc [] (a:(b:(c:[]))) = a`snoc` (b`snoc` (c`snoc` [])) = (([] ++ [c]) ++ [b] ++ [a]

The result is reverse xs!

reverse xs = foldr snoc [] xs
where snoc y ys = ys++[y]

$$\lambda$$
-expressions

reverse xs = foldr snoc [] xs
where snoc y ys = ys++[y]

It's a nuisance to need to define snoc, which we only use once! A λ -expression lets us define it where it is used.

reverse xs = foldr (
$$\lambda y \ ys \rightarrow ys++[y]$$
) [] xs

On the keyboard:

reverse xs = foldr (\y ys -> ys++[y]) [] xs

Defining unlines

unlines ["abc", "def", "ghi"] = "abc\ndef\nghi\n"

unlines [xs,ys,zs] = xs ++ "\n" ++ (ys ++ "\n" ++ (zs ++ "\n" ++ []))

unlines xss = foldr (λ xs ys -> xs++"\n"++ys) [] xss

Just the same as

unlines xss = foldr join [] xss

where join xs ys = xs ++ "\n" ++ ys

Further Standard Higher-Order Functions

Another Useful Pattern

Example: takeLine "abc\ndef" = "abc"

used to define lines.

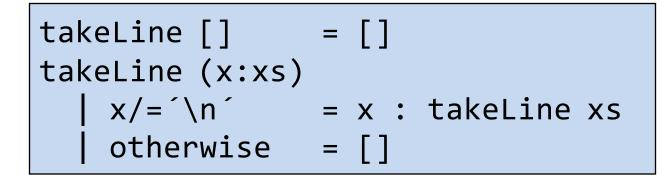
General Idea

Take elements from a list while a condition is satisfied.

Specific to takeLine

The condition is that the element is not \ln .

Generalising takeLine



New Definition

takeLine xs = takeWhile ($\lambda x \rightarrow x = (n') xs$

or takeLine xs = takeWhile (/= `\n`) xs

Notation: Sections

As a shorthand, an operator with *one* argument stands for a function of the other...

- map (+1) [1,2,3] = [2,3,4]
- filter (<0) [1,-2,3] = [-2]
- takeWhile (0<) [1,-2,3] = [1]

$$(a\mathbf{x}) b = a\mathbf{x}b$$

 $(\mathbf{x}a) b = b\mathbf{x}a$

Note that expressions like (*2+1) are not allowed. Write $\lambda x \rightarrow x^{*}2+1$ instead.

Defining lines

Weuse

• takeWhile p xs -- returns the longest prefix of xs

-- whose elements satisfy p.

• dropWhile p xs -- returns the rest of the list.

lines [] = [] lines xs = takeWhile (/= n) xs : lines (tail (dropWhile (/= n) xs))

General ideaBreak a list into segments whose
elements share some property.

Specific to lines The property is: "are not newlines".

Quiz: Properties of takeWhile and dropWhile

takeWhile, dropWhile :: (a -> Bool) -> [a] -> [a]

Can you think of a property that connects takeWhile and dropWhile?

Hint: Think of a property that connects take and

drop

Use **import** Text.Show.Functions

prop_TakeWhile_DropWhile p xs = takeWhile p xs ++ dropWhile p xs == (xs :: [Int])

Generalising lines

Example

= [[1,2,3], [4], [], [5]]

segments is not a standard function.

lines xs = segments (/= (n') xs)

Quiz: Comma-Separated Lists

Many Windows programs store data in files as "comma separated lists", for example

1,2,hello,4

Define commaSep :: String -> [String] so that

commaSep "1,2,hello,4" == ["1", "2", "hello", "4"]

Quiz: Comma-Separated Lists

Many Windows programs store data in files as "comma separated lists", for example

1,2,hello,4

Define commaSep :: String -> [String] so that

commaSep "1,2,hello,4" == ["1", "2", "hello", "4"]

commaSep xs = segments (/=`,`) xs

Defining words

We can almost define words using segments -- but

segments (not isSpace) "a b" = ["a", "", "b"]

Function composition (f.g) x = f (g x)

which is not what we want -- there should be no empty

words.

words xs = filter (/="") (segments (not . isSpace) xs)

Partial Applications

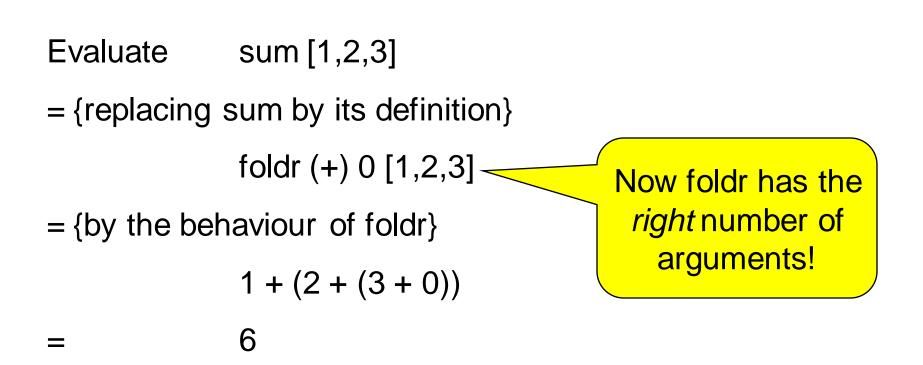
Haskell has a trick which lets us write down many functions easily. Consider this valid definition:

sum = foldr (+) 0

foldr was defined with 3 arguments. It's being called with 2. What's going on?

Partial Applications

sum = foldr (+) 0



Partial Applications

Any function may be called with fewer arguments than it was defined with.

The result is a *function* of the remaining arguments.

- If f::Int -> Bool -> Int -> Bool
- then f 42 :: Bool -> Int -> Bool
 - f 42 True :: Int -> Bool
 - f 42 True 42 :: Bool

Bracketing Function Calls and Types

We say function application "brackets to the left" function types "bracket to the right"

If $f :: Int \rightarrow (Bool \rightarrow (Int \rightarrow Bool))$

then f 3 :: Bool -> (Int -> Bool) (f 3) True :: Int -> Bool ((f 3) True) 4 :: Bool Functions really take only *one* argument, and return (in this case) a function expecting more as a result.

Designing with Higher-Order Functions

- •Break the problem down into a series of small steps, each of which can be programmed using an existing higher-order function.
- •Gradually "massage" the input closer to the desired output.
- •Compose together all the massaging functions to get the result.

Example: Counting Words

Input

A string representing a text containing many words. For example

"hello clouds hello sky"

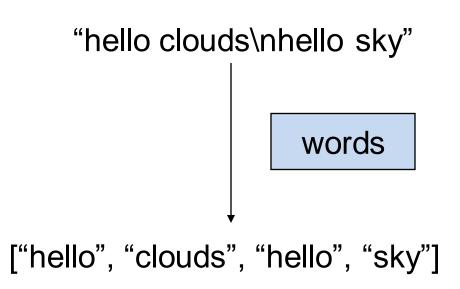
Output

A string listing the words in order, along with how many times each word occurred.

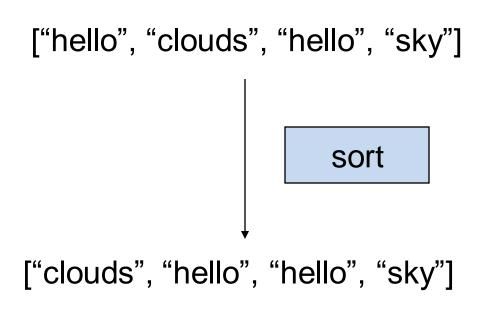
"clouds: 1\nhello: 2\nsky: 1"

clouds: 1 hello: 2 sky: 1

Step 1: Breaking Input into Words



Step 2: Sorting the Words



Digression: The groupBy Function

groupBy :: (a -> a -> Bool) -> [a] -> [[a]]

groupBy p xs breaks xs into segments [x1,x2...], such that p x1 xi is True for each xi in the segment.

groupBy (<) [3,2,4,3,1,5] = [[3], [2,4,3], [1,5]] groupBy (==) "hello" = ["h", "e", "ll", "o"]

Step 3: Grouping Equal Words

["clouds", "hello", "hello", "sky"]

groupBy (==)

[["clouds"], ["hello", "hello"], ["sky"]]

Step 4: Counting Each Group

[["clouds"], ["hello", "hello"], ["sky"]]

map (λ ws -> (head ws, length ws))

[("clouds",1), ("hello", 2), ("sky",1)]

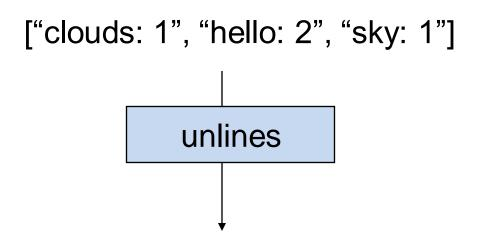
Step 5: Formatting Each Group

[("clouds",1), ("hello", 2), ("sky",1)]

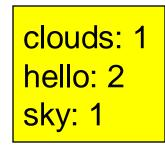
map $(\lambda(w,n) \rightarrow w + + ":" + show n)$

["clouds: 1", "hello: 2", "sky: 1"]

Step 6: Combining the Lines



"clouds: 1\nhello: 2\nsky: 1\n"



The Complete Definition

countWords :: String -> String

countWords = unlines

- . map ($\lambda(w,n) \rightarrow w + \gamma : \gamma + show n$)
- . map (λ ws->(head ws, length ws))
- . groupBy (==)
- . sort
- . words

Quiz: A property of Map

map :: (a -> b) -> [a] -> [b]

Can you think of a property that merges two consecutive uses of map?

prop_MapMap :: (Int -> Int) -> (Int -> Int) -> [Int] -> Bool
prop_MapMap f g xs =
map f (map g xs) == map (f . g) xs

The Optimized Definition

countWords :: String -> String
countWords

- = unlines
- . map (λ ws-> head ws ++ ":" ++ show(length ws))
- . groupBy (==)
- . sort
- . words

Where Do Higher-Order Functions Come From?

• Generalise a repeated pattern: define a function to avoid repeating it.

 Higher-order functions let us abstract patterns that are *not exactly the same*, e.g. Use + in one place and * in another.

• **Basic idea**: name common code patterns, so we can use them without repeating them.

Must I Learn All the Standard Functions?

Yes and No...

- No, because they are just defined in Haskell. You can reinvent any you find you need.
- Yes, because they capture very frequent patterns; learning them lets you solve many problems with great ease.

"Stand on the shoulders of giants!"

Lessons

- Higher-order functions take functions as parameters, making them *flexible* and useful in very many situations.
- By writing higher-order functions to capture common patterns, we can reduce the work of programming dramatically.
- λ-expressions, partial applications, function composition and sections help us create functions to pass as parameters, without a separate definition.
- Haskell provides many useful higher-order functions; break problems into small parts, each of which can be solved by an existing function.

Reading

- Chapter 9 covers higher-order functions on lists, in a little more detail than this lecture.
- Sections 10.1 to 10.4 cover function composition, partial application, and λ -expressions.
- Sections 10.5, 10.6, and 10.7 cover examples not in the lecture -- useful to read, but not essential.
- Section 10.8 covers a larger example in the same style as countOccurrences.
- Section 10.9 is outside the scope of this course.