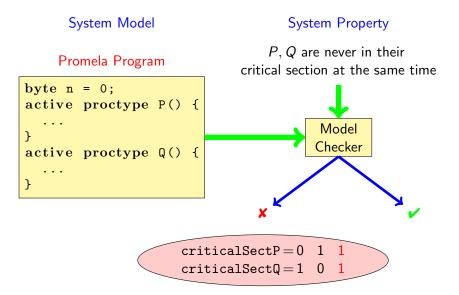
Software Engineering using Formal Methods Introduction to PROMELA

Wolfgang Ahrendt

04 September 2014

Towards Model Checking



What is **PROMELA**?

PROMELA is an acronym

PROCESS MEta-LAnguage

PROMELA is a language for modeling modeling concurrent concurrent systems

- multi-threaded
- synchronisation and message passing
- ▶ few control structures, pure (side-effect free) expressions
- data structures with finite and fixed bound

PROMELA is not a programming language

Very small language, not intended to program real systems (we will master most of it in today's lecture!)

- No pointers
- No methods/procedures
- No libraries
- No GUI, no standard input
- No floating point types
- No data encapsulation
- Non-deterministic

A First PROMELA Program

```
active proctype P() {
    printf("Hello⊔world\n")
}
```

Command Line Execution

Simulating (i.e., interpreting) a PROMELA program

> spin hello.pml Hello world 1 process created

First observations

- keyword proctype declares process named P
- C-like command and expression syntax
- C-like (simplified) formatted print

Arithmetic Data Types

- ▶ Data types byte, short, int, unsigned with operations +,-,*,/,%
- Expressions computed as int, then converted to container type
- No floats, no side effects, C/Java-style comments
- No string variables (strings only in print statements)

```
bit b1 = 0;
bool b2 = true;
```

- bit is small numeric type containing 0, 1
- bool, true, false syntactic sugar for bit, 1, 0

Enumerations

```
mtype = { red, yellow, green } //in global context
active proctype P() {
    mtype light = green;
    printf("theulightuisu%e\n", light)
}
```

- literals represented as non-0 byte: at most 255
- mtype stands for message type (first used for message names)
- There is at most one mtype per program
- %e "prints" mtype constant

Control Statements

Sequence	using ; as <i>separator</i> (not terminator like in C/Java)
Guarded Command:	
— Selection	non-deterministic choice of an alternative
 — Repetition 	loop until break (or forever)
Goto	jump to a label

Guarded Commands: Selection

```
active proctype P() {
   byte a = 5, b = 5;
   byte max, branch;
   if
      :: a >= b -> max = a; branch = 1
      :: a <= b -> max = b; branch = 2
   fi
}
```

Command Line Execution

Trace of random simulation of multiple runs

```
> spin -v max.pml
> spin -v max.pml
> ...
```

Observations

► Guards may "overlap" (more than one can be true at the same time) SEFM: PROMELA termsting where guardeners/GU

Guarded Commands: Selection Cont'd

```
active proctype P() {
   bool p = ...;
   if
      :: p -> ...
      :: true -> ...
   fi
}
```

Second alternative can be selected anytime, regardless of whether p is true active proctype P() {
 bool p = ...;
 if
 :: p -> ...
 :: else -> ...
 fi
}

Second alternative can be selected only if p is false

Guarded Statement Syntax

:: guard -> command

- -> is synonym for ;
- Therefore: can use ; instead of -> (Relation guards vs. statements will get clearer later)
- First statement after :: used as guard
- -> command can be omitted
- (-> overloaded, see conditional expressions)

Guarded Commands: Repetition

Command Line Execution

Trace with values of local variables

```
> spin - p - l gcd.pml
```

```
> spin --help
```

Observations

Any alternative whose guard is true is randomly selected

► Only way to exit loop is via break or goto SEFM: PROMELA CHALMERS/GU

Counting Loops

Counting loops such as for-loops as usual in imperative programming languages are realized with break after the termination condition:

Observations

Don't forget else, otherwise strange behaviour

Arrays

```
#define N 5
active proctype P() {
    byte a[N];
    a[0] = 0;a[1] = 10;a[2] = 20;a[3] = 30;a[4] = 40;
    byte sum = 0, i = 0;
    do
        :: i > N-1 -> break
        :: else   -> sum = sum + a[i]; i++
    od;
}
```

- \blacktriangleright Array indexes start with 0 as in $\rm JAVA$ and C
- Arrays are scalar types: a and b always different arrays
- Array bounds are constant and cannot be changed
- Only one-dimensional arrays (there is an ugly workaround)

Record Types

```
typedef DATE {
   byte day, month, year;
}
active proctype P() {
   DATE D;
   D.day = 1; D.month = 7; D.year = 62
}
```

- may include previously declared record types, but no self-references
- Can be used to realize multi-dimensional arrays:

```
typedef VECTOR {
   int vector[10]
};
VECTOR matrix[5]; /* base type array in record */
matrix[3].vector[6] = 17;
```

Jumps

```
#define N 10
active proctype P() {
    int sum = 0; byte i = 1;
    do
        :: i > N -> goto exitloop
        :: else -> sum = sum + i; i++
    od;
exitloop:
    printf("Enduofuloop")
}
```

- Jumps allowed only within a process
- Labels must be unique for a process
- Can't place labels in front of guards (inside alternative ok)
- Easy to write messy code with goto

Inlining Code

 $\ensuremath{\operatorname{PromELA}}$ has no method or procedure calls

```
typedef DATE {
   byte day, month, year;
}
inline setDate(D, DD, MM, YY) {
   D.day = DD; D.month = MM; D.year = YY
}
active proctype P() {
   DATE d;
   setDate(d,1,7,62)
}
```

The inline construct

- macro-like abbreviation mechanism for code that occurs multiply
- creates no new scope for locally declared variables
 - avoid to declare variables in inline they are visible

Non-Deterministic Programs

Deterministic PROMELA programs are trivial

Assume **PROMELA** program with one process and no overlapping guards

- All variables are (implicitly or explicitly) initialized
- No user input possible
- Each state is either blocking or has exactly one successor state

Such a program has exactly one possible computation!

Non-trivial PROMELA programs are non-deterministic!

Possible sources of non-determinism

- 1. Non-deterministic choice of alternatives with overlapping guards
- 2. Scheduling of concurrent processes

Non-Deterministic Generation of Values

```
byte x;
if
    :: x = 1
    :: x = 2
    :: x = 3
    :: x = 4
fi
```

- assignment statement used as guard
 - assignment statements (here used as guards) always succeed
 - side effect of guard is desired effect of this alternative
- selects non-deterministically a value in $\{1, 2, 3, 4\}$ for x

Non-Deterministic Generation of Values Cont'd

Generation of values from explicit list impractical for large range

```
#define LOW 0
#define HIGH 9
byte range = LOW;
do
    :: range < HIGH -> range++
    :: break
od
```

- In each iteration, equal chance for increase of range and loop exit
- Chance of generating *n* in random simulation is $2^{-(n+1)}$
 - Obtain no representative test cases from random simulation!
 - OK for verification, because all computations are generated

Sources of Non-Determinism

- 1. Non-deterministic choice of alternatives with overlapping guards
- 2. Scheduling of concurrent processes

Concurrent Processes

```
active proctype P() {
    printf("Process_P,_statement_1\n");
    printf("Process_P,_statement_2\n")
}
active proctype Q() {
    printf("Process_Q,_statement_1\n");
    printf("Process_Q,_statement_2\n")
}
```

- Can declare more than one process (need unique identifier)
- At most 255 processes

Execution of Concurrent Processes

Command Line Execution

Random simulation of two processes

> spin interleave.pml

- Scheduling of concurrent processes 'on one processor'
- Scheduler randomly selects process to make next step
- Many different computations are possible: non-determinism
- ► Use -p/-g/-1 options to see more execution details

Sets of Processes

```
active [2] proctype P() {
    printf("Processu%d,ustatementu1\n", _pid);
    printf("Processu%d,ustatementu2\n", _pid)
}
```

Observations

- Can declare set of identical processes
- Current process identified with reserved variable _pid
- Each process can have its own local variables

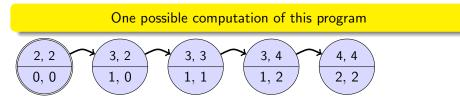
Command Line Execution

Random simulation of set of two processes

> spin interleave_set.pml

PROMELA Computations

```
1 active [2] proctype P() {
2    byte n;
3    n = 1;
4    n = 2
5 }
```



Notation

- ▶ Program pointer (line #) for each process in upper compartment
- Value of all variables in lower compartment

Computations are either infinite or terminating or blocking

SEFM: PROMELA

CHALMERS/GU

Admissible Computations: Interleaving

Definition (Interleaving of independent computations)

Assume *n* independent processes P_1, \ldots, P_n and process *i* has computation $c^i = (s_0^i, s_1^i, s_2^i, \ldots)$.

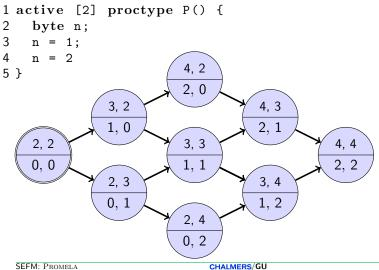
The computation $(s_0, s_1, s_2, ...)$ is an interleaving of $c^1, ..., c^n$ iff

- ▶ for all $j \in \mathbb{N}$ there exist $i \in \{1, ..., n\}$ and $j' \in \mathbb{N}$ such that $s_j = s_{j'}^i$ (no junk)
- ▶ for all j, k with j < k, if $s_j = s_{j'}^i$ and $s_k = s_{k'}^i$ (for some $i \in \{1, ..., n\}$, $j', k' \in \mathbb{N}$), then j' < k' (order preserving)

- Semantics of concurrent PROMELA program is the set of its interleavings
- ► Not universal: in JAVA certain reorderings allowed

Interleaving Cont'd

Can represent possible interleavings in a DAG



SEFM: PROMELA

Atomicity

At which granularity of execution can interleaving occur?

Definition (Atomicity)

An expression or statement of a process that is executed entirely without the possibility of interleaving is called <u>atomic</u>.

Atomicity in **PROMELA**

- Assignments, jumps, skip, and expressions are atomic
 - In particular, conditional expressions are atomic:

 $(p \rightarrow q : r)$, C-style syntax, brackets required

Guarded commands are not atomic

Atomicity Cont'd

```
int a,b,c;
active proctype P() {
    a = 1; b = 1; c = 1;
    if
        :: a != 0 -> c = b / a
        :: else -> c = b
    fi
}
active proctype Q() {
    a = 0
}
```

Command Line Execution

Interleaving into selection statement forced by interactive simulation

> spin -p -g -i zero.pml

Atomicity Cont'd

How to prevent interleaving?

1. Consider to use expression instead of selection statement:

```
c = (a != 0 \rightarrow (b / a): b)
```

2. Put code inside scope of atomic:

```
active proctype P() {
    a = 1; b = 1; c = 1;
    atomic {
    if
        :: a != 0 -> c = b / a
        :: else -> c = b
    fi
    }
}
```

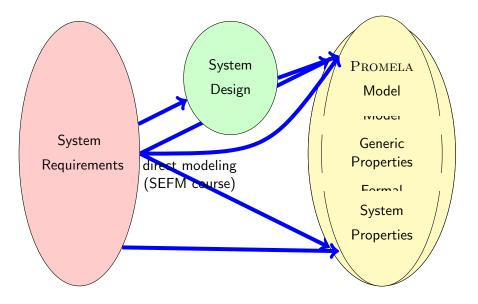
Remark: Blocking statement in **atomic** may lead to interleaving (Lect. "Concurrency")

Usage Scenario of PROMELA

1. Model the essential features of a system in $\ensuremath{\operatorname{PROMELA}}$

- abstract away from complex (numerical) computations
 - make usage of non-deterministic choice of outcome
- replace unbounded data structures with finite approximations
- 2. Select properties that the PROMELA model must satisfy
 - Generic Properties (discussed in later lectures)
 - Mutual exclusion for access to critical resources
 - Absence of deadlock
 - Absence of starvation
 - System-specific properties
 - Event sequences (e.g., system responsiveness)

Formalisation with **PROMELA** Abstraction

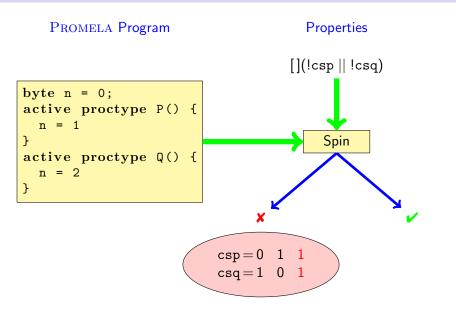


Usage Scenario of PROMELA Cont'd

1. Model the essential features of a system in $\ensuremath{\operatorname{PROMELA}}$

- abstract away from complex (numerical) computations
 - make usage of non-deterministic choice of outcome
- replace unbounded datastructures with finite approximations
- assume fair process scheduler
- 2. Select properties that the PROMELA model must satisfy
 - Mutal exclusion for access to critical resources
 - Absence of deadlock
 - Absence of starvation
 - Event sequences (e.g., system responsiveness)
- 3. Verify that all possible runs of PROMELA model satisfy properties
 - Typically, need many iterations to get model and properties right
 - Failed verification attempts provide feedback via counter examples
 - Topic of next week's lecture

Verification: Work Flow (Simplified)



- Ben-Ari Chapter 1, Sections 3.1–3.3, 3.5, 4.6, Chapter 6
 - Spin Reference card (linked from Links, Papers, and Software section of course homepage)
 - jspin User manual, file doc/jspin-user.pdf in distribution