Stacks and queues

Stacks

A *stack* is an ADT that stores a sequence of values

Main operations:

- push(x) add value x to the stack
- pop() remove the most-recently-pushed value from the stack

LIFO: *last in first out*

 Value removed by pop is always the one that was pushed most recently

Stacks

Analogy for LIFO: stack of plates

- Can only add or remove plates at the top!
- You always take off the most recent plate
- The comparison with a haystack is not as good.





Stacks

More stack operations:

- *is stack empty?* is there anything on the stack?
- *top()* return most-recently-pushed ("top") value without removing it

Example: balanced brackets

Given a string:

"hello (hello is a greeting [sic] {"sic" is used when quoting a text that contains a typo (or archaic [and nowadays wrong] spelling) to show that the mistake was in the original text (and not introduced while copying the quote)})"

Check that all brackets match:

- Every opening bracket has a closing bracket
- Every closing bracket has an opening bracket
- Nested brackets match up: no "([)]"!

Algorithm

Maintain a stack of opened brackets

- Initially stack is empty
- Go through string one character at a time
- If we see an opening bracket, push it
- If we see a closing bracket, pop from the stack and check that it matches
 - e.g., if we see a ")", check that the popped value is a "("
- When we get to the end of the string, check that the stack is empty

Algo

Maintain a *stack* of o

- Initially stack is empty
- Go through string one ch
- If we see an opening bracket, push it
- If we see a closing bracket, **pop** from the stack and **check that it matches**
 - e.g., if we see a ")", check that the popped alue is a "("
- When we get to the end of the str the stack is empty

(stack can be empty)

Check your understanding:
What has gone wrong
if each of the steps
written in bold fails?

More uses of stacks

The *call stack*, which is used by the processor to handle function calls

- When you call a function, the processor records what it was doing by pushing a record onto the call stack
- When a function returns, the processor pops a record off the call stack to see what it should carry on doing

Parsing in compilers

Lots of uses in algorithms!

Stacks in Haskell are just lists

```
type Stack a = [a]
push :: a → Stack a → Stack a
push x xs = x:xs
pop :: Stack a \rightarrow (a, Stack a)
pop (x:xs) = (x, xs)
top :: Stack a → a
top(x:xs) = x
```

You don't need a separate stack type if you have Haskell-style lists

```
empty :: Stack a → Bool
empty [] = True
empty (x:xs) = False
```

Implementing stacks in Java

Idea: use a dynamic array!

- Push: add a new element to the end of the array
- Pop: remove element from the end of the array

Complexity: all operations have *amortised* O(1) complexity

Recap of amortised complexity:

- Means n operations take O(n) time
- Although a single operation may take O(n) time, an "expensive" operation is always balanced out by a lot of earlier "cheap" operations

Abstract data types

You should distinguish between:

- the *abstract data type (ADT)* (a stack)
- its *implementation* (e.g. a dynamic array)

Why?

- When you *use* a data structure you don't care how it's implemented
- Most ADTs have many possible implementations

Queues

A *queue* also stores a sequence of values Main operations:

- enqueue(x) add value x to the queue
- dequeue() remove earliest-added value

FIFO: first in first out

 Value dequeued is always the *oldest* one that's still in the queue

Much like a stack – but FIFO, not LIFO

Queues

Like a queue in real life!

• The first to enter the queue is the first to leave



Uses of queues

Controlling access to shared resources in an operating system, e.g. a printer queue

A queue of requests in a web server

Also appears in lots of algorithms

 Stacks and queues both appear when an algorithm has to remember a list of things to do

Implementing queues in Java

What's wrong with this idea?

- Implement the queue as a dynamic array
- *enqueue(x)*: add *x* to the end of the dynamic array
- *dequeue()*: remove and return first element of array

Implementing queues in Java

What's wrong with this idea?

- Implement the queue as a dynamic array
- *enqueue(x)*: add *x* to the end of the dynamic array
- *dequeue()*: remove and return first element of array

To dequeue, we'd have to copy the entire rest of the array down one place... takes O(n) time

Dynamic arrays are no good

A queue containing A, B, C:

A B C
B C

Dequeue removes A:

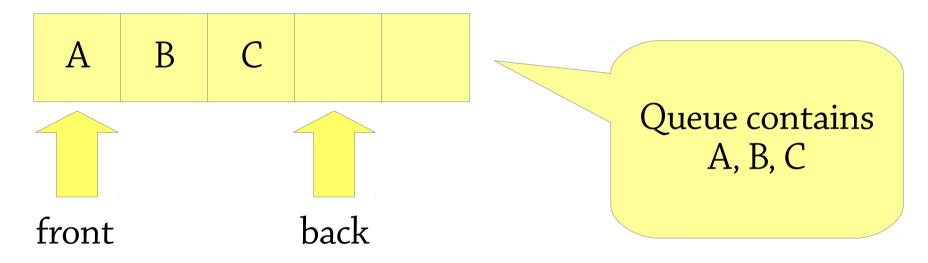
Moving the rest of the queue into place takes O(n) time!

Let's solve a simpler problem first: bounded queues

A bounded queue is a queue with a fixed capacity, e.g. 5

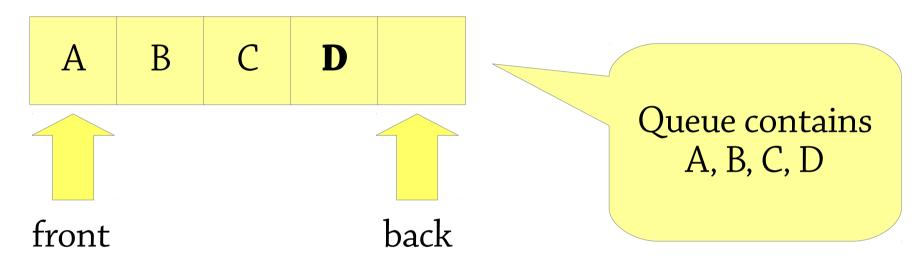
- The queue can't contain more than 5 elements at a time
- You typically choose the capacity when you create the queue

An array, plus two indices back and front



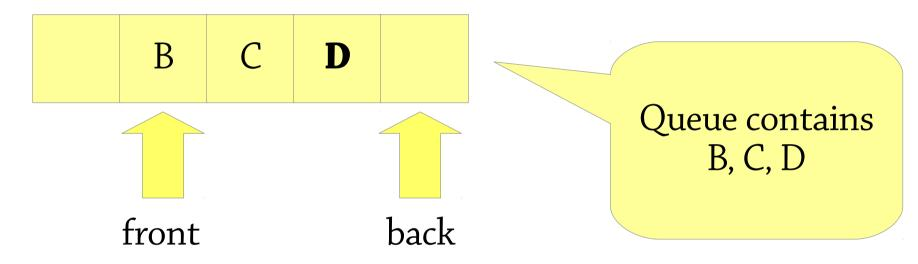
back: where we enqueue the next element front: where we dequeue the next element

After enqueueing D



array[back] = D; back = back+1

After dequeueing (to get A)



result = array[front]; front = front+1

Thinking formally about queues

What is the contents of one of our array-queues?

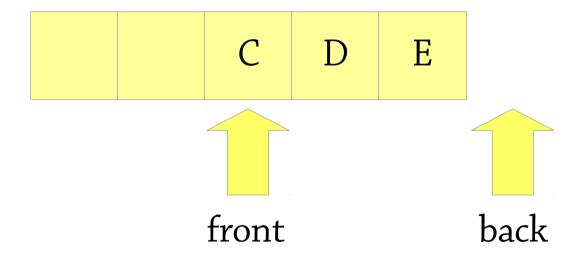
• Everything from index *front* to index *back-1*

If we specify the *meaning* of the array like this, there is only one sensible way to implement *enqueue* and *dequeue*!

- Before dequeue: contents is array[front], array[front+1], ..., array[back-1]
- After dequeue: array[front] should be gone, contents is array[front+1], ..., array[back-1]
- Only good way to do this is *front* = *front* + 1!

Data structure design hint: don't just think what everything should do! Work out the *meaning* of the data structure too.

After enqueueing E and dequeueing



What's the problem here?

Queues as circular buffers

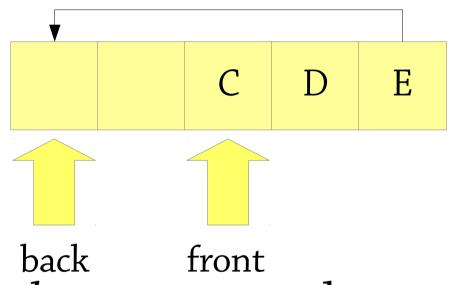
Problem: when *back* reaches the end of the array, we can't enqueue anything else

Idea: circular buffer

- When *back* reaches the end of the array, put the next element at index 0 and set *back* to 0
- Next after that goes at index 1
- *front* wraps around in the same way

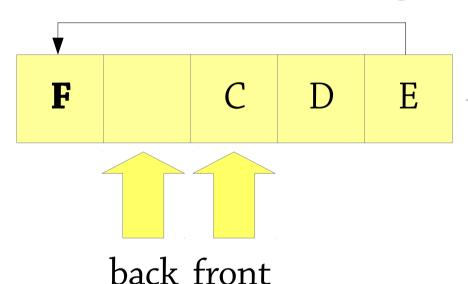
Use all the extra space that's left in the beginning of the array after we dequeue!

Try again – after enqueueing E



back wraps around to index 0

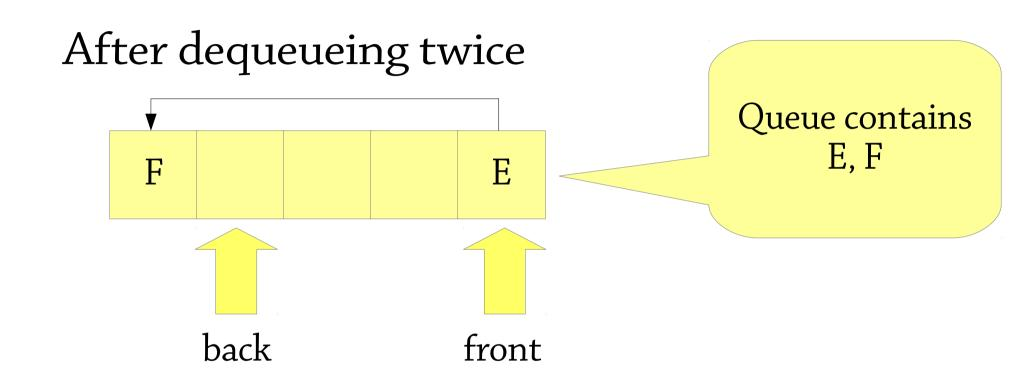
Now after enqueueing F

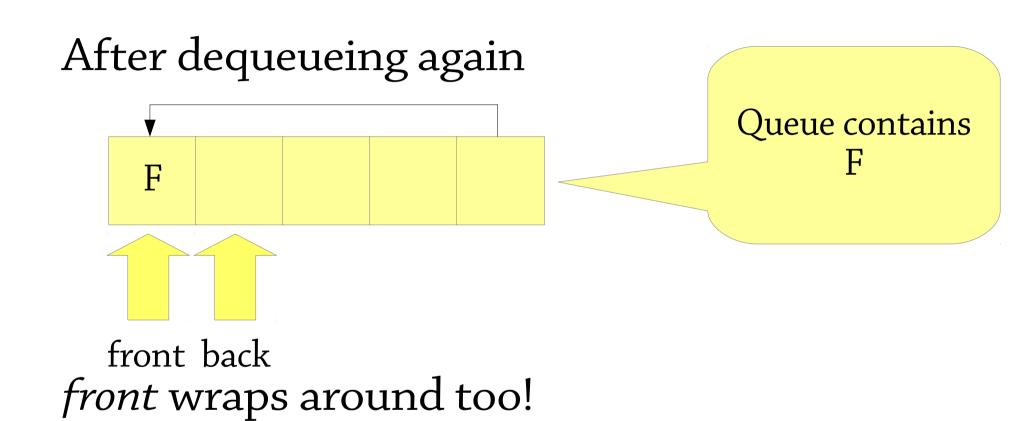


Queue contains C, D, E, F

Meaning: queue contains everything from *front* to *back-1* still.

But wrapping around if *back* < *front*! Exercise: phrase this precisely.





Circular buffers

Basic idea: an array, plus two indices for the front and back of the queue

• These indices wrap around when reaching the end of the array, which is what makes it work

Exercise: what sequence of elements does a circular buffer represent?

The best bounded queue implementation!

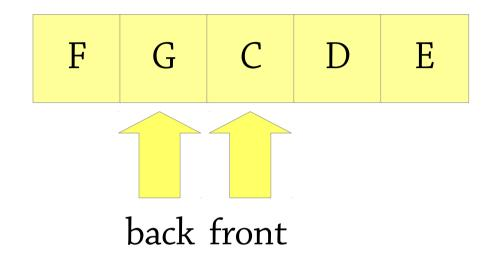
Circular buffers make a fine bounded queue

To make an unbounded queue, let's be inspired by dynamic arrays

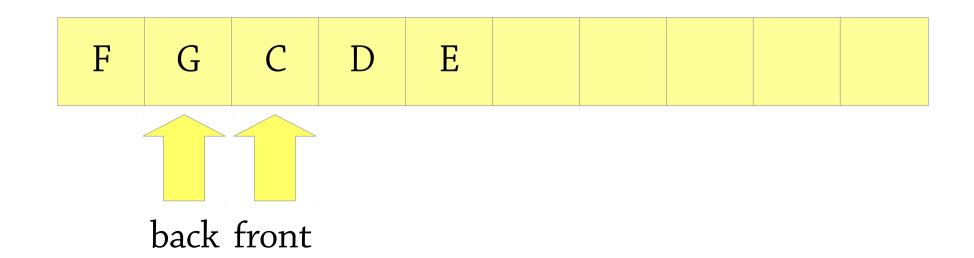
- Dynamic arrays: fixed-size array, double the size when it gets full
- Unbounded queues: bounded queue, double the capacity when it gets full

Whenever the queue gets full, allocate a new queue of double the capacity, and copy the old queue to the new queue

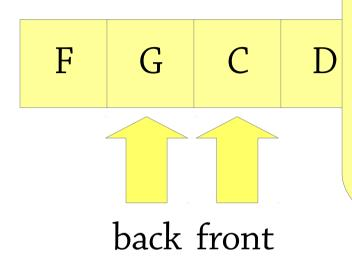
Reallocation, how not to do it



What's wrong with resizing like this?




Reallocation, how no



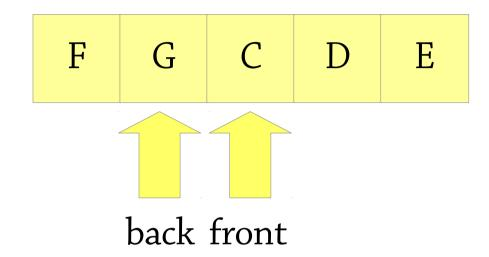
Queue contains C, D, E, **five blank spaces,** F, G!

What's wrong with resizing lik

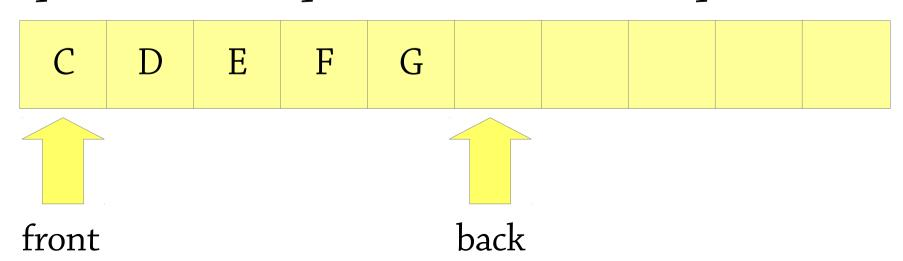
_his?



Reallocation, how not to do it



Instead, repeatedly dequeue from the old queue and enqueue into the new queue:



Summary: queues as arrays

Maintain *front* and *back* indeces

• Enqueue elements at *back*, remove from *front*

Circular array

• front and back wrap around when they reach the end

Idea from dynamic arrays

- When the queue gets full, allocate a new one of twice the size
- Don't just resize the array safer to use the queue operations to copy from the old queue to the new queue

Important implementation note!

• To tell when array is full, need an extra variable to hold the current *size* of the queue (exercise: why?)

Linked list implementing queues

- Linked lists can also implement queues.
- Elements can be added at the end and removed at the beginning (or vice versa) in constant time.
- We'll have a look at linked lists later on.

Queues in Haskell

```
type Queue a = ???
enqueue :: a → Queue a → Queue a
dequeue :: Queue a → (a, Queue a)
empty :: Queue a → Bool
```

```
[better API: dequeue :: Queue a → Maybe (a, Queue a)]
```

One possibility: using a list

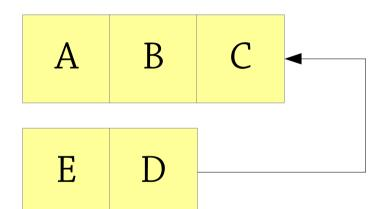
```
type Queue a = [a]
enqueue :: a → Queue a → Queue a
enqueue x xs = xs ++ [x]
dequeue :: Queue a \rightarrow (a, Queue a)
dequeue (x:xs) = (x, xs)
empty :: Queue a → Bool
empty [] = True
empty (x:xs) = False
```

Why not do it like this?

Implement a queue using *two lists*, the "front part" and the "back part" Oueue

front part

back part



Enqueue into the back part, dequeue from the front part – and *move* items from the back to the front when needed

Enqueuing F:

front part

A B C

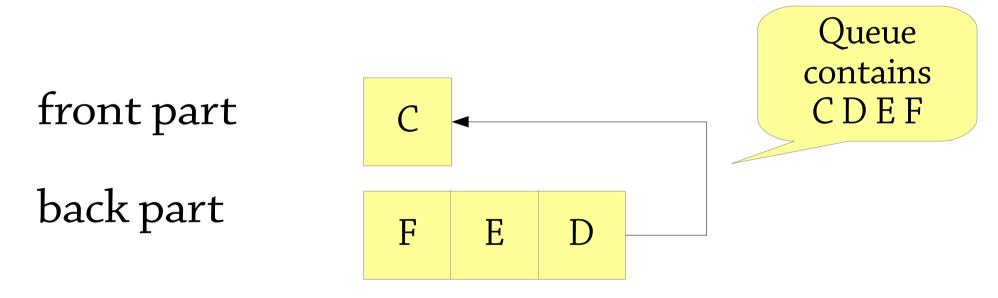
A B C A B C D E F

back part

F E D

Only need to use cons – constant time

Dequeueing A, B



Only need to look at front of list – constant time

Dequeueing C

front part

back part

F E D

Queue contains D E F

What if we want to dequeue again?

When the front part is empty, reverse the back part and move it there!

Queue

front part

D E F

contains

DEF

back part

Now we can dequeue again!

Queues in Haskell

A queue is a *pair* of lists

- data Queue a = Queue { front :: [a], back :: [a] }
- To enqueue an element, add it to back
- To dequeue, remove an element from front
- If front is empty, replace it with reverse back

The queue Queue front back represents the sequence front ++ reverse back

- For example, Queue [1,2,3] [6,5,4] represents the queue 1 2 3 4 5 6
- By writing this down, we see why we need to reverse when moving back to front!

Is this efficient?

Isn't this slow? reverse takes O(n) time No: we get *amortised* O(1) complexity If we enqueue and dequeue n items...

- We spend some time reversing stuff
- But only the stuff we enqueue gets reversed, and each item is only added to back once, so the lists we reverse contain n items in total
- So the reversing takes O(n) time for n items
- \rightarrow O(1) time average per item enqueued

Double-ended queues

So far we have seen:

- Queues add elements to one end and remove them from the other end
- Stacks add and remove elements from the same end

In a *deque*, you can add and remove elements from *both ends*

- add to front, add to rear
- remove from front, remove from rear

Good news – circular arrays support this easily

• For the functional version, have to be a bit careful to get the right complexity – see exercise

In practice

Your favourite programming language should have a library module for stacks, queues and deques

- Java: use java.util.Deque<E> provides addFirst/Last, removeFirst/Last methods
- The Deque<E> interface is implemented by ArrayDeque (circular, dynamic array) and LinkedList, among others.
- Note: Java also provides a Stack class, but this is deprecated –
 don't use it
- Haskell: instead of a stack, just use a list
- For queues and deques, use Data. Sequence a general-purpose sequence data type

Stacks, queues, deques – summary

All three extremely common

- Stacks: LIFO, queues: FIFO, deques: generalise both
- Often used to maintain a set of tasks to do later
- Imperative language: stacks are dynamic array, queues are circular buffers, O(1) *amortised* complexity
- Functional language: stacks are lists, deques can be implemented as a pair of lists with O(1) amortised complexity

Data structure design hint: always think about what the representation of a data structure *means!*

- e.g. "what queue does this circular buffer represent?"
- This is the main design decision you have to make it drives everything else
- This lets you design new data structures systematically
- And also understand existing ones