Databases TDA357/DIT620

Graham Kemp kemp@chalmers.se Room 6475, EDIT Building

Course Book

"Database Systems: The Complete Book, 2E", by Hector Garcia-Molina, Jeffrey D. Ullman, and Jennifer Widom Approx. chapters 1-12



Learning outcomes ("goals")

- Discuss and use features of different data models: the entityrelationship model, the relational model and the semi-structured model
- Apply design theory for relational databases.
- Describe the effect of indexes and transactions in a relational database
- Describe how access can be controlled via user authorisation.
- Implement a database design using a data definition language.
- Query and modify data using a data manipulation language.

- Design and implement a database application that meets given

- Express queries in relational algebra.
- Implement a database application in a host language.
- Construct an entity-relationship diagram for a given domain.
- requirements

Examination

- Written exam
 - Tuesday 13 January 2015, 14:00-18:00 (but check Student Portal)
 60 points (3/4/5 = 24/36/48, G/VG = 24/42)
- · Four assignments to be submitted
- we recommend that you work <u>in pairs</u>
 work must be submitted via the 'fire' system
- obtain Oracle username and password via 'fire' system

Course Web Page

http://www.cse.chalmers.se/edu/course/TDA357/

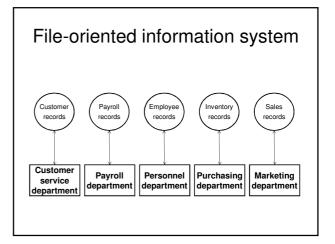
A database is ...

- · a collection of data
- · managed by specialised software called a database management system (DBMS) (or, informally, a "database system")
- · needed for large amounts of persistent, structured, reliable and shared data



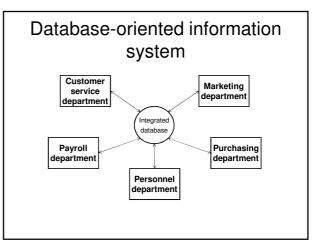
Examples

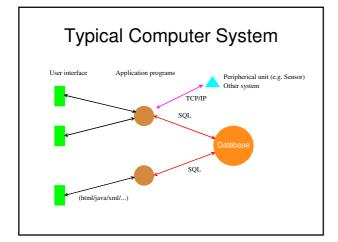
- Banking
- Drove the development of DBMS
- Industry
 - Inventories, personnel records, sales ...
 - Production Control
 - Test data
- Research
- Sensor data
- Geographical data
- Laboratory information management systems
 Biological data (e.g. genome data)

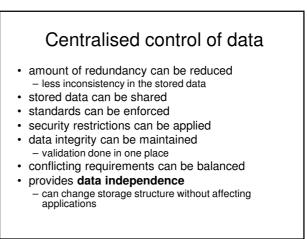


Problems with working with files

- Redundancy
 - Updates
 - Wasted space
- Changing a data format will require all application programs that read/write these files to be changed.
- Sharing information between departments can be difficult.







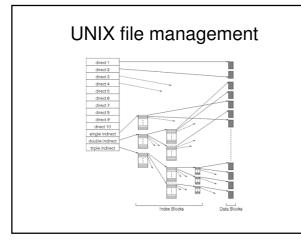
Motivation for database systems

Needed for large amounts of persistent, structured, reliable and shared data (Ted Codd, 1973)

- Large amounts: needs indexing for fast access needs a load utility
- Persistent:
- needs schema definition of types which evolves Structured: storage schema held with data
- query language (e.g. SQL) independent of storage
 - Shared
- locking mechanism for concurrent update
 access control via DBMS
- centralised integrity checking
- Reliable: changes to disc pages are logged commit protects against program of disc crash can undo (rollback) uncommitted updates

Traditional File Structures

A short digression ...



Actual organisation is hidden

- · Just as the file management system in an operating system gives the users the illusion that a text file is stored on disc as a long consecutive sequence of characters . . .
- ... a database management system gives the users the illusion that their data are stored on disc in accordance with a data model.

Data models

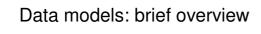
- · Storing data in a computer system requires describing the data according to some data model, in a form which can be represented directly within the computer.
- · A data model specifies the rules according to which data are structured and also the associated operations that are permitted.

Why not a file system?

File systems are

- Structured
- Persistant
- · Changable
- Digital

... but oh so inefficient!



"No data model" Flat files

- "Classical" data models
 - Hierarchical
 - Network (e.g. CODASYL) - Relational (Codd, 1970)

(tables)

(tree)

(graph)

Semantic data models, e.g.

- Entity-Relationship model (Chen, 1976) - Functional Data Model (Shipman, 1981)
- SDM (Hammer and McLeod, 1981)

Database Management Systems

- · Hierarchical databases:
 - "Easy" to design if only one hierarchy
 - Efficient access
 - Low-level view of stored data
 - Hard to write queries
- · Network databases:
 - "Easy" to design
 - Efficient access
 - Low-level view of stored data
 - Very hard to write queries

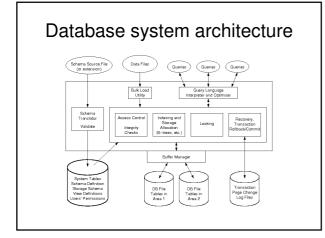
Database Management Systems

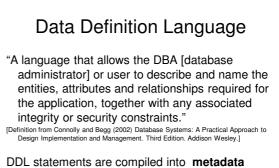
Relational databases:

- Hard to design
- Use specialized storage techniques
- Efficient access
- Provides high-level views of stored data based on mathematical concepts
- Easy to write queries
- Not all data fit naturally into a tabular structure
- Other databases:
 - Some based on a semantic data models
 - Object-oriented database management systems (OODBMS)
 - "NoSQL" ("not only SQL")

Relational DBMSs

- · Very simple model
- · Familiar tabular structure
- Has a good theoretical foundation from mathematics (set theory)
- · Industrial strength implementations, e.g. - Oracle, Sybase, MySQL, PostgreSQL, Microsoft SQL Server, DB2 (IBM mainframes)
- Large user community





Data Manipulation Language

"A language that provides a set of operations to support the basic data manipulation operations on data held in the database."

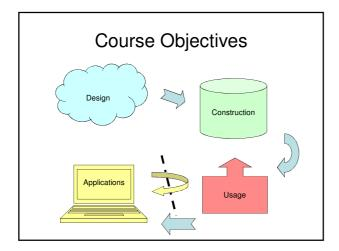
[Definition from Connolly and Begg (2002) Database Systems: A Practical Approach to Design, Implementation and Management. Third Edition. Addison Wesley.]

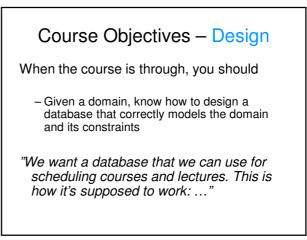
Data manipulation operations include:

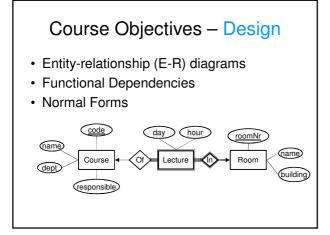
- inserting new data into the database;
- modifying data stored in the database;
 deleting data from the database;
- retrieving data from the database.

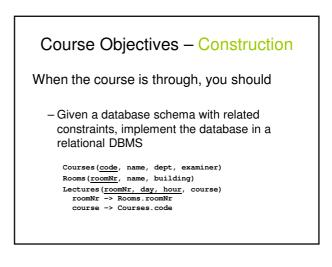
The part of the DML involved with data retrieval is called the **query language**.

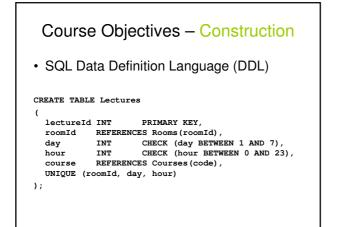
Database system studies 1. Design of databases, e.g. Entity-Relationship modelling relational data model dependencies and normalisation XML and its data model Database programming, e.g. relational algebra data manipulation and querying in SQL application programs querying XML 3. Database implementation, e.g. indexes, transaction management, concurrency control, recovery, etc.











Course Objectives – Usage

When the course is through, you should

- Know how to query a database for relevant data using SQL
- Know how to change the contents of a database using SQL

"Add a course 'Databases' with course code 'TDA357', given by ..." "Give me all information about the course 'TDA357'"

Course Objectives – Usage

SQL Data Manipulation Language (DML)

INSERT INTO Courses VALUES
('TDA357', 'Databases','CS', 'Niklas Broberg');

· Querying with SQL

SELECT * FROM Courses WHERE code = 'TDA357';

Course Objectives – Applications

When the course is through, you should

 Know how to connect to and use a database from external applications

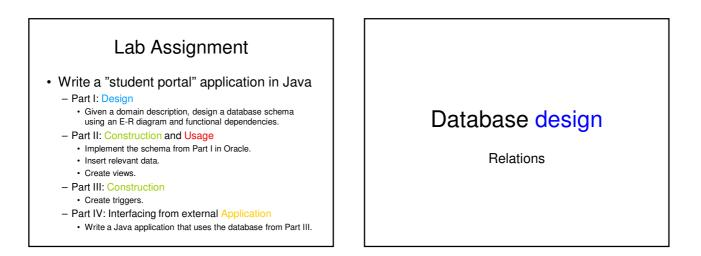
"We want a GUI application for booking rooms for lectures ..."

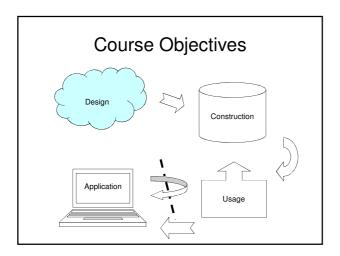
Course Objectives - Applications . JDBC // Assemble the SQL command for inserting the // newly booked lecture. String myInsert = "INSERT INTO Lectures " + "VALUES (" + room + ", " + day + ", " + hour + ", " + course + ")"; // Execute the SQL command on the database Statement stmt = myDbConn.createStatement(); stmt.executeUpdate(myInsert);

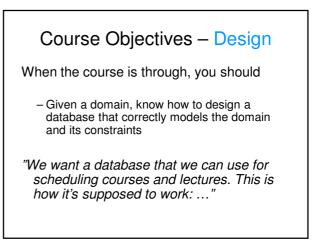
Course Objectives - Summary

You will learn how to

- design a database
- · construct a database from a schema
- use a database through queries and updates
- use a database from an external application

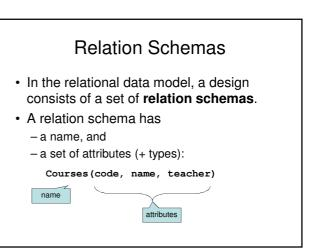


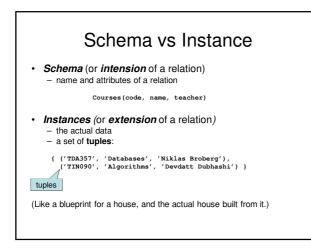


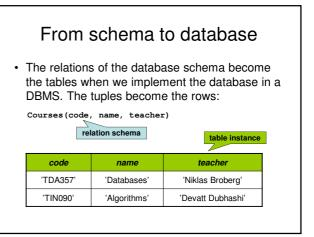


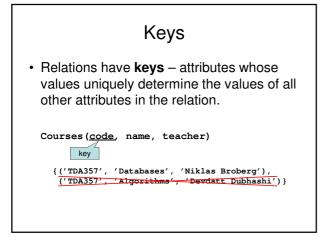
Designing a database

- "Map" the domain, find out what the database is intended to model
 - The database should accept all data that are possible in reality
 - The database should agree with reality and not accept impossible or unwanted data
- Construct the "blueprint" for the database – the database schema







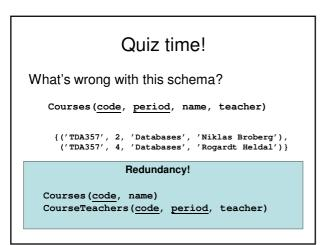




Keys can consist of several attributes

Courses(<u>code</u>, <u>period</u>, name, teacher)

{('TDA357', 2, 'Databases', 'Niklas Broberg'), ('TDA357', 4, 'Databases', 'Rogardt Heldal')}





More on Relations Entity-Relationship diagrams