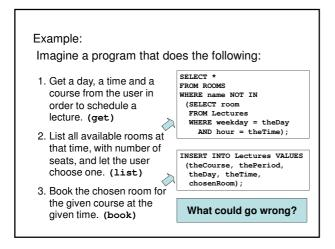
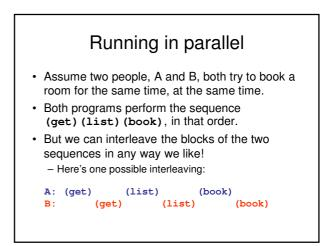
# Database Usage (and Construction)

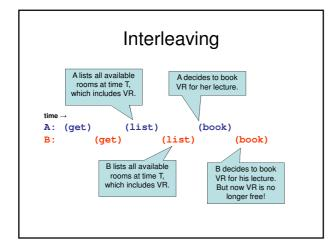
Transactions Authorization

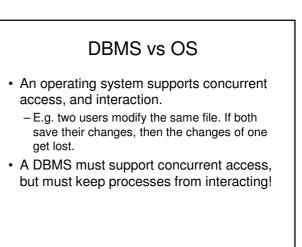
# Setting

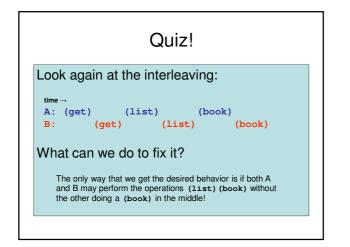
- DBMS must allow concurrent access to databases.
  - Imagine a bank where account information is stored in a database *not* allowing concurrent access. Then only one person could do a withdrawal in an ATM machine at the time – anywhere!
- Uncontrolled concurrent access may lead to problems.

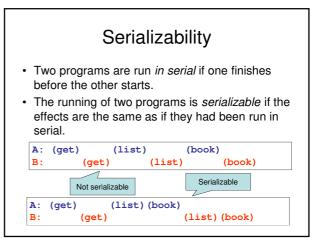





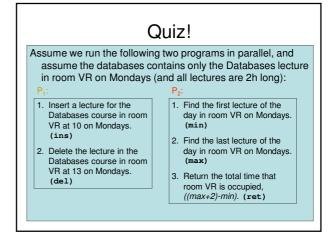


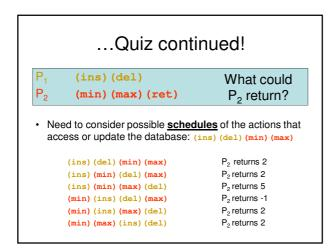


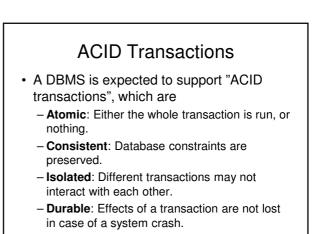












## Atomicity

- For many programs, we require that "all or nothing" is executed.
  - We say a sequence of actions is executed *atomically* if it is executed either in entirety, or not at all.
    - The state in the middle is never visible from outside the sequence.
    - cf. Greek atom = indivisible.
    - In case of a crash in the middle, any changes that were made up until that point must be undone.

# Transactions in SQL

- SQL supports transactions, often behind the scenes.
  - An SQL statement is a transaction.
    - E.g. an update of a table can't be interrupted after half the rows.
    - Any triggers, procedures, functions etc. that are started by
      the statement is part of the same transaction.
  - In PSM or Embedded SQL, a transaction begins at the first SQL operation and ends when the program does, or it is explicitly ended by the programmer.

# Controlling transactions

- We can explicitly start transactions using the **START TRANSACTION** statement, and end them using **COMMIT** or **ROLLBACK**:
  - **COMMIT** causes an SQL transaction to complete successfully.
    - Any modifications done by the transaction are now permanent in the database.
  - ROLLBACK causes an SQL transaction to end by aborting it.
    - Any modifications to the database must be undone.
    - Rollbacks could be caused implicitly by errors e.g. division by 0.

# Read-only vs. Read-write

- A transaction that does not modify the database is called *read-only*.
  - A read-only transaction can never interfere with another transaction (but not the other way around!).
  - Any number of read-only transactions can be run concurrently.
- A transaction that both reads and modifies the database is called *read-write*.
  - No other transaction may write between the read and write.

# SET TRANSACTION

• We can hint the DBMS that a transaction only does reading, by issuing the statement:

#### SET TRANSACTION READ ONLY;

- Possibly the DBMS can make use of the information and optimize scheduling.

## Drawbacks

- Serializability and atomicity are necessary, but come at a cost.
  - We must retain old data until the transaction commits.
  - Other transactions might have to wait for one to complete.
- In some cases some interference may be acceptable, and could speed up the system greatly.

#### Example:

Recall the first example of booking rooms:

#### time → A: (get) (list) (book) B: (get) (list) (book)

- It could take time for the user to decide which room to choose after getting the list. If we make this a serializable transaction, all other users would have to wait as well.
- The worst thing that could happen is that B is told to choose another room when he tries to book the room that A just booked.

## **Isolation levels**

- ANSI SQL standard defines four *isolation levels*, which are choices about what kinds of interference are allowed between transactions.
- Each transaction chooses <u>its own</u> isolation level, deciding how other transactions may interfere with it.
- Isolation level is defined in terms of three phenomena that can occur.

# Kinds of interference

The ANSI SQL standard describes:

- · Dirty read
- Non-repeatable read
- Phantom

(These, and other kinds of interference, are discussed in: Berenson, H., Bernstein, P., Gray, J., Melton, J., O'Neil, E., & O'Neil, P. (1995). A critique of ANSI SQL isolation levels. ACM SIGMOD Record, 24(2), 1-10.)

# Dirty read

- Transaction T1 modifies a data item.
- Another transaction T2 then reads that data item before T1 performs a COMMIT or ROLLBACK.
- If T1 then performs a ROLLBACK, T2 has read a data item that was never committed and so never really existed.

# Non-repeatable read

- Transaction T1 reads a data item.
- Another transaction T2 then modifies or deletes that data item and commits.
- If T 1 then attempts to re-read the data item, it receives a modified value or discovers that the data item has been deleted.

# Phantom

- Transaction T1 reads a set of data items satisfying some <search condition>.
- Transaction T2 then creates data items that satisfy T1's <search condition> and commits.
- If T1 then repeats its read with the same <search condition>, it gets a set of data items different from the first read.

# Choosing isolation level

• Within a transaction we can choose the isolation level:

SET TRANSACTION ISOLATION LEVEL X;

where X is one of

- SERIALIZABLE
- READ COMMITTED
- READ UNCOMMITTED
- REPEATABLE READ

### Isolation levels - differences

What kinds of interference are possible?

	Dirty reads	Non-repeatable reads	Phantoms
READ UNCOMMITTED	Yes	Yes	Yes
READ COMMITTED	No	Yes	Yes
REPEATABLE READ	No	No	Yes
SERIALIZABLE	No	No	No

#### SERIALIZABLE

• If a transaction is run with isolation level **SERIALIZABLE**, then no other transaction may interfere with it in any way.

#### - Examples:

If two room booking transactions are run serializable, then a booking for a room that was listed as free will always succeed, and transactions must wait for other transactions to finish.

In the min-max example, we always get a value that is correct at some point in time, either before or after the updating.

#### READ COMMITTED

- If a transaction is run with isolation level **READ COMMITTED**, then the transaction allows other transactions to modify the database while running.
- Anything that is committed by another transaction affects the reads of this transaction.

#### Quiz!

If we run two room booking transactions, (list) (book), in parallel with isolation level READ COMMITTED, what could happen?

One transaction could book a room after the other had listed it as free, and the second booking may fail.

On the other hand, no transaction must wait

for any other to finish.

## Quiz again!

If we run the first transactions of the minmax example, ((min) (max) and (ins) (del)), as READ COMMITTED, what could happen?

The update could be done between min and max, which means we could get the value -1. If the updating is run **SERIALIZABLE**, we could not see the state between since the changes would not be committed, so the value 5 is not possible.

#### READ UNCOMMITTED

- If a transaction is run with isolation level **READ UNCOMMITTED**, then the transaction allows other transactions to modify the database while running.
- Anything that is changed by another transaction affects the reads of this transaction, even if the other transaction has not yet committed!

#### Quiz!

If we extend the room booking transaction with a confirmation, i.e. (list) (book) (confirm), and run two in parallel with isolation level READ UNCOMMITTED, what could happen?

Same as with **READ COMMITTED**, except that if the user of the first transaction changes her mind at confirmation, thus causing a roll-back, the second user could be told that the room is booked even though it never was!

# Quiz again!

If we run the first transactions of the min-max example as **READ UNCOMMITTED**, what could happen?

The update could be done between (min) and (max), which means we could get the value -1. Even if the updating is run SERIALIZABLE, we could see the state between (ins) and (del), so the value 5 is also possible in this case!

Remember: Isolation level is a personal choice. Only because the min-max transaction is read-only can we run it in the middle of a serializable transaction!

#### REPEATABLE READ

- If a transaction is run with isolation level **REPEATABLE READ**, it works like read committed, except:
- If the transaction reads more than once, we are guaranteed to get *at least* the same tuples again (though we could get more).

#### Quiz!

If we run two room booking transactions, (list) (book), in parallel with isolation level REPEATABLE READ, what would happen?

> Exactly the same thing as for **READ COMMITTED**, since we only read once!

# Quiz again!

If we run the first transactions of the min-max example as **REPEATABLE READ**, what could happen?

If the update is done between (min) and (max), we will still see the deleted value when doing (max), so we can only get the value 2.

... but if we do (max)(min) instead, we would get the value 5...

### Summary transactions

- DBMS must ensure that different processes don't interfere with each other!
  - "ACID": Atomicity, Consistency, Isolation, Durability.
  - The isolation levels of transactions may vary.
    - Serializable
    - Read Committed
    - Read Uncommitted Repeatable Read
  - Isolation level affects only that transaction!

## Exam – Transactions

"Here are some transactions that run in parallel. ... "

- What will the end results given by the transactions be?
- What could happen if they were not run as transactions?

#### **Database** Authorization

## Authorization

- Not every user can be allowed to do everything.
  - Some data are secret and may only be seen by some users.
  - Some data are high integrity and may only be modified by certain users.

# Database vs file system

#### • A (UNIX) file system has:

- Privileges on files.
- Three different privileges: read, write, execute
- Three levels of access: owner, group, all
- A database has:
  - Privileges on schema elements (tables, views, triggers, etc.)
  - Nine different privileges.
  - Any number of levels of access each user can be given different access.

# Quiz!

#### Name the nine different privileges!

SELECT INSERT DELETE UPDATE

REFERENCE TRIGGER EXECUTE

USAGE UNDER

#### Privileges

- SELECT (attributes) ON table
  - Allows the user to select data from the specified table.
  - Can be parametrized on attributes, meaning the user may only see certain attributes of the table.
- INSERT (attributes) ON table
- Allows the user to insert tuples into the table.
  - Can be parametrized on attributes, meaning the user may only supply values for certain attributes of the table. Other attributes are then set to NULL.

#### Privileges

- DELETE ON table
  - Allows the user to delete tuples from the table.
  - Cannot be parametrized on attributes.
- UPDATE (attributes) ON table
  - Allows the user to update data in the table.
  - Parametrizing means the user may only update values of certain attributes.

### Quiz!

What does the **REFERENCE** privilege on (attributes in) a table do, and why is it needed?

> It allows a user to reference that table from foreign key constraints, checks and assertions.

It is needed since creating a foreign key constraint restricts update and deletion on the referenced table.

Also knowing some value exists in a table is not the same as knowing what values exist in that table ...

#### **Privileges**

- TRIGGER ON table
  - Allows the user to create triggers for events on that table.
- EXECUTE ON procedure - Allows the user to execute the procedure or function, and use it in declarations.
- USAGE ON type - Used for non-relation elements, e.g. types - allows a user to use these elements in declarations.
- UNDER ON type
  - Used on types allows a user to create a subtype of the given type.

## Quiz!

What privileges are needed to perform the following insertion?

INSERT INTO Lectures (course, period, weekday) SELECT course, period, 'Monday' FROM GivenCourses G FROM GivenCourse WHERE NOT EXISTS

(SELECT course, period

FROM Lectures L WHERE L.course = G.course AND L.period = G.period
AND weekday = 'Monday');

We need privileges INSERT on Lectures (course, period, weekday), SELECT on GivenCourses (course, period), and SELECT ON Lectures (course, period, weekday)

Quiz! Assume we have written this trigger. What privileges are now needed in order to insert values into DBLectures? CREATE TRIGGER AddDBLecture INSTEAD OF INSERT ON DBLectures REFERENCING NEW ROW AS new FOR EACH ROW INSERT INTO Lectures VALUES ('TDA357', 2, new.weekday, new.hour, new.room); INSERT ON DBLectures and nothing else. However, the user that created the trigger must also have INSERT ON Lectures and TRIGGER ON DBLectures.

# EXECUTE and TRIGGER

- · When writing a trigger, the body may perform selections and modifications.
  - The user who writes the trigger must have all the necessary privileges to perform those operations, plus the **TRIGGER** privilege.
  - The user that sets off the trigger needs only the privilege to perform the triggering event (e.g. an insertion). Everything that happens in the trigger is considered done by its creator.
- The same thing goes for procedures and functions - it is the privileges of the creator that decides what operations may be performed, and the user needs only EXECUTE.

# Granting privileges

- · You have all possible privileges on elements that you have created.
- · You may grant privileges to other users on those elements.
  - A user is referred to by an authorization ID, which is typically a user name.
  - There is a special authorization ID, public
  - Granting a privilege to public makes it available to all users.

### **GRANT** statement

Granting a privilege in SQL:

GRANT list of privileges ON element TO list of authorization Ids;

- Example:

GRANT SELECT (course, period, teacher) ON GivenCourses то public;

# WITH GRANT OPTION

- A user that can grant privileges on some element can choose to grant WITH GRANT OPTION.
  - The grantee can then grant this privilege further.

- Example:

GRANT SELECT(course, period, teacher) ON GivenCourses то

nibro WITH GRANT OPTION;

# Revoking privileges

· Privileges can be revoked with the inverse statement:

> REVOKE list of privileges ON element FROM

- list of authorization Ids;
- · Your grant of these privileges can no longer be used by these users to justify their use of the privilege.
  - But they may still have the privilege because they have it from another independent source.

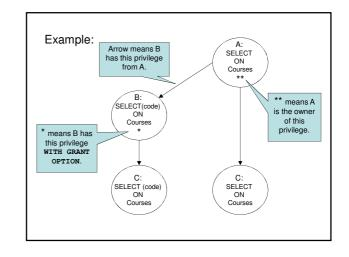
# Quiz!

What happens if we revoke a privilege from a user who has it WITH GRANT OPTION, and who has given it further?

We have two choices: CASCADE or RESTRICT. The first means we revoke the privilege from all those other users as well, while the latter means the revocation will fail with an error. Cf. deleting rows from a table that is referenced.

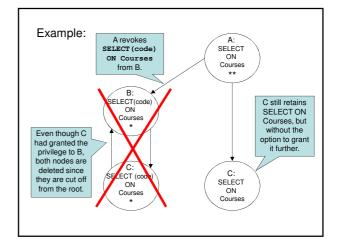
## Grant diagrams

- Nodes = user + privilege + option
   Option is either owner, WITH GRANT
   OPTION, or neither.
  - UPDATE ON T, UPDATE (a) ON T, UPDATE (b) ON T and UPDATE ON T WITH GRANT OPTION all live in different nodes.
- Edge X → Y means that node X was used to grant Y.



# Manipulating edges

- If A grants P to B, we draw an edge from AP\* (or AP\*\*) to BP(\* if with grant option).
- Revoking a privilege means deleting the edge corresponding to the privilege.
- Fundamental rule: User U has privilege P as long as there is a path from XP\*\* to either UP, UP\* or UP\*\*, where X is the owner of P.
  - Note that X could be U, in which case the path is 0 steps.



# Summary Authorization

- Privileges in SQL - select, insert, delete, update, reference, trigger, execute ...
- · Granting and revoking privileges
  - Authentication IDs, public
  - WITH GRANT OPTION
- Grant diagrams