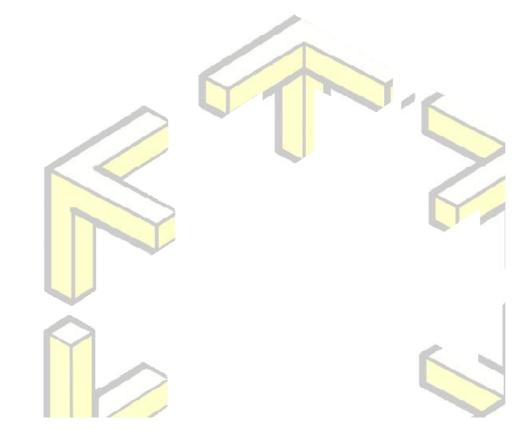
Distributed Computing and Systems Chalmers university of technology

An information-centric energy infrastructure: The

Berkeley view



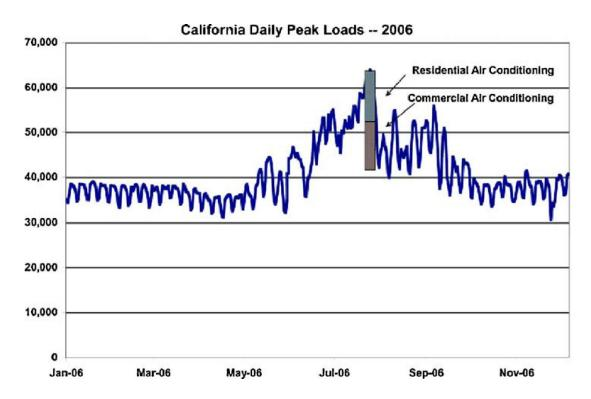
Giorgos Georgiadis

Overview

- Introduction to Smart Grids
 - State of the world
 - State of the art
 - State of the future: a manifesto (of sorts)
- (Information-centered) Energy networks
 - The concepts
 - The tools
- Architecture for Energy Networks
 - Building management (operating) system
 - Building-scale web services architecture

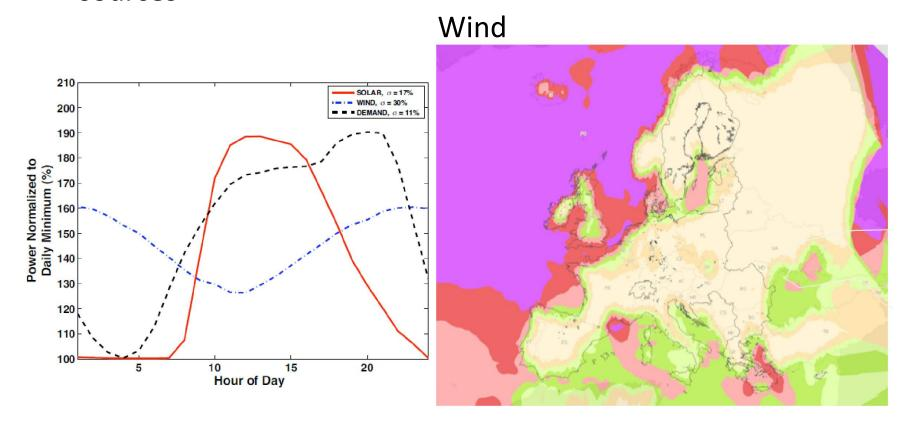
State of the world

- Load-following supply
- Challenge #1: Demand variability yearly/daily

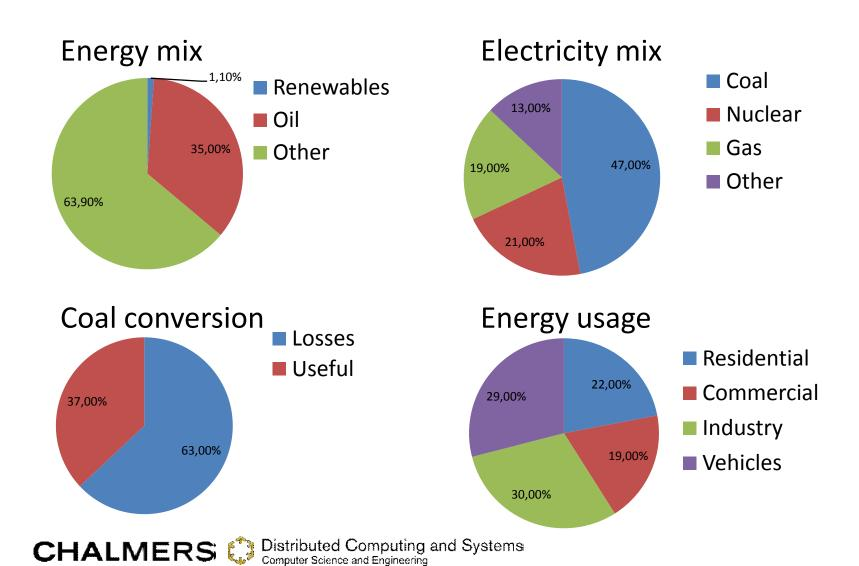


State of the world

 Challenge #2: increasing (the) penetration of renewable sources



State of the US



100%

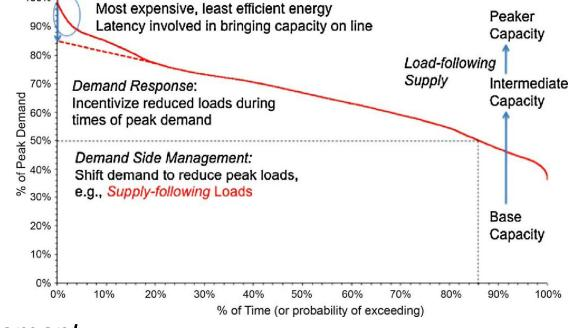
State of the art: mitigate consumption

Why?

- Cost of new infrastructure
- Reducing carbon content of fuel mix

How?

- Demand response
- Demand-side management



The problem: How to exploit renewable generation?

Load Duration Curve

State of the future

- Radical approaches will not work
 - Wide deployment
 - High capital costs
 - Well –understood technologies
- Supply-following loads
- Storage
- An architecture
- Remember the modems!

A manifesto (of sorts)

- Combining intelligent communication protocols with energy transmission
- Continuous demand response to pricing signals (or more)
- From worst (peak) case to average case +headroom
- Use headroom to control generation, storage, loads
- Push intelligence to the edges!

Plug into

Regional grid Neighborhood peer-to-peer grid Facility grid

Do

Use local storage
Smooth load
Adapt demand
Engage in exchange

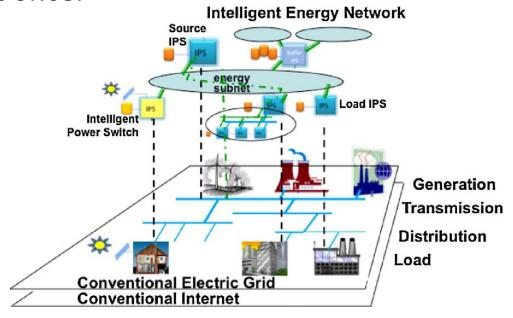
A computing systems analogy

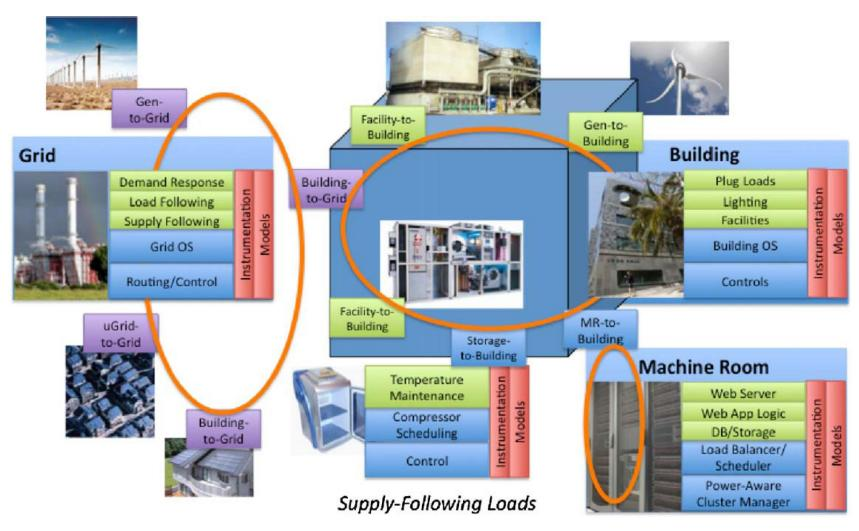
- Hierarchy, aggregation, layering, APIs, protocols
- Storage works as a network buffer, breaks synchronization
- Critical services
 - Resource allocation
 - Load balancing
 - Load shifting

Overview

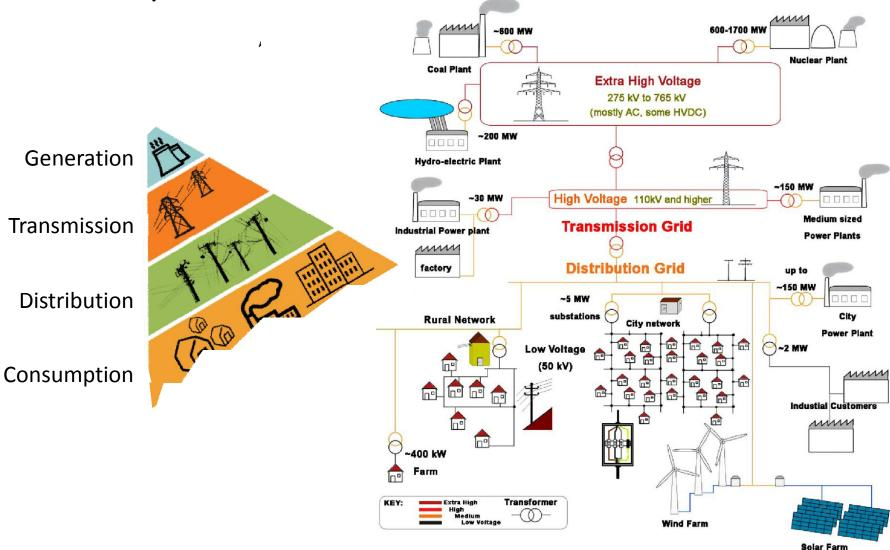
- Introduction to Smart Grids
 - State of the world
 - State of the art
 - State of the future: a manifesto (of sorts)
- (Information-centered) Energy networks
 - The concepts
 - The tools
- Architecture for Energy Networks
 - Building management (operating) system
 - Building-scale web services architecture

- Integrate information exchange everywhere that power is transferred
- Match instantaneous demand to available supply on finer scales, be they geographical, logical aggregations, time grain, as well as all of these at once.



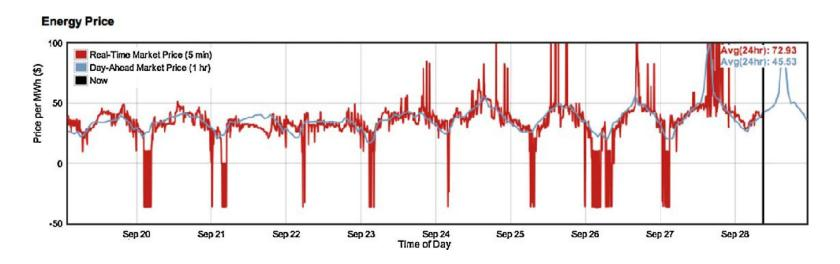


The concepts

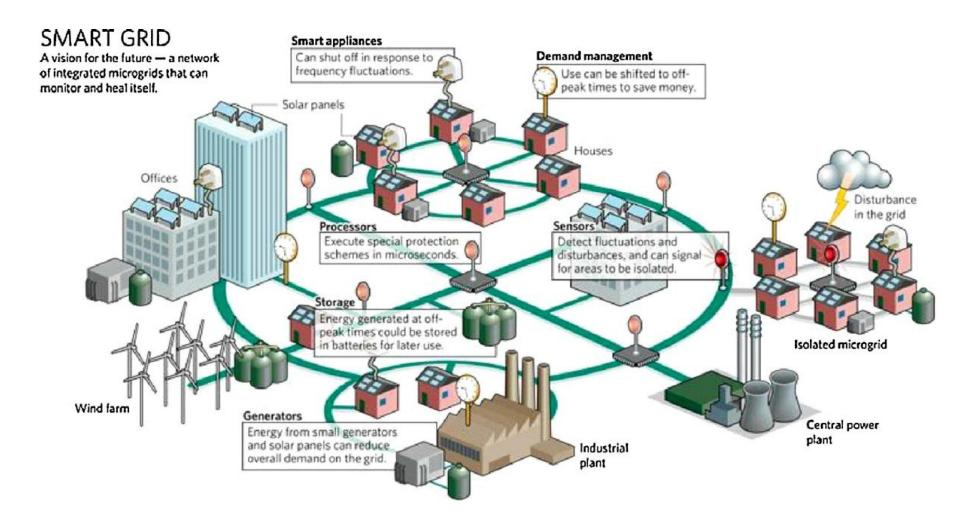


The concepts

- Distributed generation
- Energy storage
 - Chemical, mechanical, thermal
- Energy markets



The Smart Grid



The tools: where are the smart meters?

- Pervasive motoring and information communication
- Smart meters
 - Communicate real-time prices to consumers
 - Respond to price increase/reduction
- Demand response
 - Automatic reduction of load demand
 - Turnoff non-critical loads or shift them
- Slack
 - the amount of time an energy-consuming operation can be advanced or delayed while still performing its intended function.
- Slide



The tools: Slack & slide example - refrigerator

Its consumption schedule involves choices on when to

consume energy

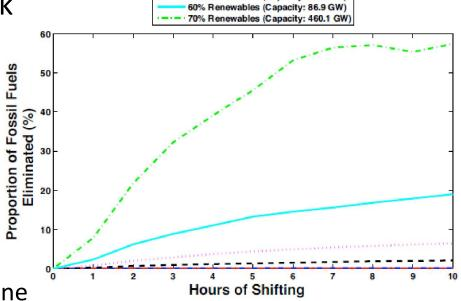
Capacity to store energy: slack

Precooling cycle

 Ability to schedule energy consumption: slide

Allow temperature to rise in order to reduce consumption at a given time

Better example: washing machine



20% Renewables (Capacity: 11.5 GW

Overview

- Introduction to Smart Grids
 - State of the world
 - State of the art
 - State of the future: a manifesto (of sorts)
- (Information-centered) Energy networks
 - The concepts
 - The tools
- Architecture for Energy Networks
 - Building management (operating) system
 - Building-scale web services architecture

- Disclaimer: too early to tell (fully)
- However:
 - Energy storage and buffering
 - Forecast energy availability, use to negotiate between suppliersconsumers
 - Pervasive monitoring
- Information flow
 - Centrally?
 - Alternative view
 - Intelligent supplies: communicate forwardlooking profiles
 - Intelligent loads: shape workload to availability signals from suppliers

Building management (operating) system

- Provides context and runtime for other software
- Now: monolithic, proprietary
- Want: flexible, open, service-based
- Building-scale applications
 - batch and real-time analytics, supervisory control loops, and individualized energy feedback.
- Service abstractions
 - sensor and actuator access
 - access management
 - metadata
 - archiving
 - discovery



Building management system

- Sensor and actuator access
 - uniform data model, devices expose multiple sense points and channels
 - simple set of objects and properties required for interpreting nearly any sensor (Simple Measurement and Actuation profile - sMAP)
- Archiving
 - a custom file-based engine with a simple query language on top
 - SQL-based stores
 - NoSQL document stores
 - acceptable (3000 points at 20 second resolution)
 - degrade historical data

Building management system

- Access management
 - A need for
 - Authentication
 - Integrity checking
 - e.g. certain data is public but consumers need to check that it has not been altered since production in transit
 - Confidentiality
 - e.g. a malicious user discovers when a person is in their office
 - Key concepts
 - Principals: identities that receive capabilities
 - Roles: capabilities granted to a principal are determined by the role they play
 - How
 - Kerberos, PKI
 - well-known cryptographic primitives
 - ...defining a new HTTP authentication mechanism... "kerberized" web service protocols...

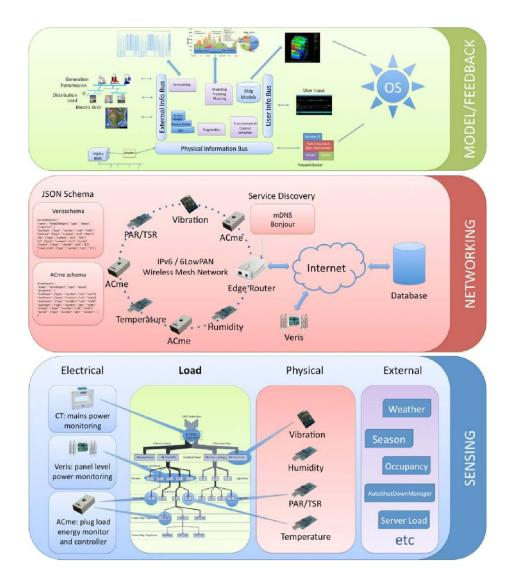


Building management system

- Metadata
 - sors and Examples: building models, locations and types actuators, logical entity relationships bet vices
 - Two prototypes
 - simple application built na (Electrical Engineering at
- Will the architecture scale (to multiple buildings etc)? exposing the bu
- Discovery
 - Minimur able to enumerate the access management ng other services may itself require a particular role. server, er
 - DNS based approaches

Building-scale web services architecture

- While it is easy to wrap readings in XML and transport them over HTTP, it is challenging to get widespread agreement on a simple, easily understood solution.
- Tiny embedded information servers
- Simple representation of measurement information and actuation events (RESTful web services)
- Design space
 - Metrology (the study of measurement)
 - Syndication
 - Scalability
- Prototypical interaction



Summary

- Renewable energy sources a challenge
- Just mitigating consumption is not enough
- Storage + a computing systems analogy
- Slack & slide
- Building management (operating) system
- Building-scale web services architecture



Thank you!

Questions/comments?